















Absent Effective State Oversight, Substandard Quality of Care Has Continued

Report 2017-109





CALIFORNIA STATE AUDITOR
621 Capitol Mall, Suite 1200 | Sacramento | CA | 95814



916.445.0255 | TTY 916.445.0033



For complaints of state employee misconduct, contact us through the **Whistleblower Hotline**: 1.800.952.5665

Don't want to miss any of our reports? Subscribe to our email list at auditor.ca.gov



May 1, 2018 2017-109

The Governor of California President pro Tempore of the Senate Speaker of the Assembly State Capitol Sacramento, California 95814

Dear Governor and Legislative Leaders:

As requested by the Joint Legislative Audit Committee, the California State Auditor presents this audit report concerning the quality of care, financial practices, and statewide oversight of California's skilled nursing facilities (nursing facilities).

This report concludes that the State has not adequately addressed ongoing deficiencies related to the quality of care that nursing facilities provide. From 2006 through 2015, the number of substandard care deficiencies that nursing facilities received increased by 31 percent. California assigns oversight responsibilities for nursing facilities to three state agencies: the California Department of Public Health (Public Health), the Department of Health Care Services (Health Care Services), and the Office of Statewide Health Planning and Development. We found that Public Health in particular has not fulfilled many of its oversight responsibilities, which are meant to ensure nursing facilities meet quality of care standards. Additionally, all three agencies have not adequately coordinated their oversight efforts, creating inefficiencies.

Moreover, as the sizes of the three companies we reviewed have increased significantly over the past decade, their net incomes—or revenues minus expenses—grew by tens of millions of dollars. We reviewed Brius, Plum, and Longwood, which are three of the largest private operators of nursing facilities companies in the State. The net income of all three companies grew from less than \$10 million in 2006 to between \$35 million and \$54 million by 2015. The owners of the three companies were also able to earn additional income when their nursing facilities obtained goods or services from other businesses that they or their family members owned or controlled, called related parties. We found that related-party transactions are common in the industry and legally allowable. Medi-Cal takes several measures to limit the possibility that it might pay for profits from related-party transactions. The three companies we reviewed paid between \$37.2 million and \$65.7 million to related parties from 2007 through 2015. In most instances, the companies properly disclosed the related-party transactions we reviewed.

Although the State has made efforts to improve quality of care through a financial incentive program, the program is not as effective as it could be because its budget is limited and therefore only a small number of facilities receive incentive payments. To increase the impact financial incentives can have on quality of care, we believe the State should repurpose over \$330 million in quality assurance fees that it annually assesses on nursing facilities to increase the amount available for such incentives. Health Care Services currently returns this money to nursing facilities without condition. However, modifying this program to require that nursing facilities demonstrate improvement to receive these funds could better ensure that nursing facilities provide the quality of care that Californians deserve.

Respectfully submitted,

ELAINE M. HOWLE, CPA

-laine M. Howle\_

**State Auditor** 

### **Selected Abbreviations Used in This Report**

We use the term Brius in this report to refer to the nursing facilities directly or indirectly and wholly or partially owned by the individual owners of Brius Management Company.	
U.S. Centers for Medicare and Medicaid Services	
We use the term company in this report to refer to the three large private operators of nursing facilities that we reviewed.	
Annual facility cost reports that nursing facilities file with Health Planning.	
Department of Health Care Services	
Office of Statewide Health Planning and Development	
Longwood Management Corporation	
Plum Healthcare Group	
California Department of Public Health	
Quality Accountability and Supplemental Payment Program	
Businesses that nursing facility owners or their immediate family members own or control that provide goods or services to the nursing facilities they own.	

## **Descriptions of Year Designations Used in This Report**

fiscal year	Refers to the state's fiscal year, which begins on July 1 and ends the following June 30.
rate year	Refers to the Medi-Cal rate year, which begins on August 1 and ends the following July 31.
facility fiscal year	Refers to each individual facility's fiscal year as reported to Health Planning and varies from facility to facility.

## **CONTENTS**

Summary	1
Introduction	5
The State Has Not Adequately Addressed Ongoing Deficiencies Related to the Quality of Care That Nursing Facilities Provide	13
The Net Incomes and Use of Related Parties Rose Over the Past Decade for the Three Companies We Reviewed	33
State Agencies Have Not Always Coordinated Their Oversight Efforts or Ensured the Accuracy and Usefulness of Publicly Available Data	45
Other Areas We Reviewed	53
Scope and Methodology	57
Responses to the Audit Department of Health Care Services	65
California Department of Public Health	69
California State Auditor's Comments on the Response From the California Department of Public Health	77
Office of Statewide Health Planning and Development	81

Blank page inserted for reproduction purposes only.

#### **SUMMARY**

Tens of thousands of elderly and disabled Californians rely on skilled nursing facilities (nursing facilities) to provide them 24-hour inpatient care. Generally operated by private companies, nursing facilities collect payments for the services they provide from Medicare, Medi-Cal, private insurance, and patients.¹ The importance of nursing facilities will only increase as the State's population ages and demand rises. Of particular concern, from 2006 through 2015, the number of instances in which the California Department of Public Health (Public Health) cited California nursing facilities for deficiencies related to substandard care increased by 31 percent from a total of 445 in 2006 to 585 in 2015, while deficiencies associated with nursing facility noncompliance that caused or were likely to cause, serious injury, harm, impairment, or death to residents increased by 35 percent from 46 in 2006 to 62 in 2015.

The State has not adequately addressed ongoing deficiencies related to the quality of care that nursing facilities provide. California assigns oversight responsibilities for nursing facilities to three separate state agencies: Public Health, the Office of Statewide Health Planning and Development (Health Planning), and the Department of Health Care Services (Health Care Services). Public Health in particular has not fulfilled many of its oversight responsibilities, which are meant to ensure that nursing facilities meet quality-of-care standards. For example, through its licensing process, Public Health makes a determination whether to approve or deny a company's application to obtain a license to operate a nursing facility. Despite the importance of this process, Public Health's licensing decisions appear inconsistent because of its poorly defined review processes and failure to document adequately its rationale for approving or denying license applications. Furthermore, Public Health has not performed all of the state inspections of nursing facilities that it is required to perform and has not issued citations for facilities' noncompliance with federal and state requirements in a timely manner. It has also failed to seek legislative actions to increase the penalties associated with those citations by the cost of inflation, after we recommended in 2010 that it take this action. Together, these oversight failures increase the risk that nursing facilities may not provide adequate care to some of the State's most vulnerable residents.

#### Audit Highlights...

Our audit of California's oversight of nursing facilities highlighted the following:

- » The State has not adequately addressed quality-of-care deficiencies.
  - The number of deficiencies related to substandard care increased by 31 percent from 2006 through 2015.
  - Deficiencies associated with nursing facility noncompliance that caused or were likely to cause serious injury, harm, impairment, or death to residents increased by 35 percent from 2006 through 2015.
- » Public Health has not fulfilled many of its oversight responsibilities, which are meant to ensure that nursing facilities meet quality-of-care standards.
- Its licensing decisions appear inconsistent due to its poorly defined review processes and its failure to document adequately its rationale for approving or denying license applications.
- It has not performed all of the state inspections of nursing facilities that it is required to perform and has not issued citations in a timely manner.
- » To increase the impact financial incentives can have on quality of care, we believe the State should repurpose over \$330 million in quality assurance fees.

continued on next page...

Medicare is the federal public health insurance program for individuals over 65, as well as for others with certain disabilities or kidney failure. As part of the U.S. Social Security Medicaid program, Medi-Cal is funded by a joint partnership between the State and the federal government and is intended to be the payer of last resort after patients exhaust all other means of paying for their care.

- » The sizes and net incomes of the three companies we reviewed have increased significantly over the past decade—even as the net income for the rest of the industry in the State decreased.
  - Related-party transactions are common in the industry and are legally allowable.
  - Though the companies paid between \$37.2 million and \$65.7 million to related parties from 2007 through 2015, most transactions were properly disclosed and Health Care Services ensured Medi-Cal did not pay for profits the companies realized from any of the transactions we reviewed.
- » Public Health, Health Planning, and Health Care Services have not coordinated their oversight efforts adequately.

In addition, although the State has made efforts to improve quality of care through a financial incentive program, the program is not as effective as it could be because the program's budget is limited and only a small number of facilities receive the incentives. Therefore, we believe that the State should repurpose over \$330 million in quality assurance fees that it assesses annually on nursing facilities to increase both the amount available for such incentives and the impact that financial incentives can have on quality of care. Health Care Services currently returns this money to nursing facilities without condition because the primary purpose for which the State established the quality assurance fees was to receive federal matching funds. However, by modifying this program to require that nursing facilities demonstrate improvement to receive all or a portion of their quality assurance fee payments, the Legislature could better ensure that nursing facilities provide the quality of care that Californians deserve. For example, the Legislature could require Health Care Services to reimburse a percentage of the fee—such as 10 percent—without condition and require nursing facilities to meet quality improvement targets as a condition to receive the remaining 90 percent.

Moreover, the sizes of the three private companies we reviewed have increased significantly over the past decade, and their net incomes their operating revenue after subtracting their operating expenses grew by tens of millions of dollars, even as the net income for the rest of the industry in the State decreased. We reviewed three of the largest private operators of nursing facilities in the State—Brius, Longwood Management Corporation, and Plum Healthcare Group. All three companies made less than \$10 million in net income in 2006, but by 2015 their net incomes had increased to between \$35.2 million and \$53.8 million. The sources for the largest increases in the companies' revenue during this period were Medicare and managed care.2 Medi-Cal likely did not contribute significantly to the companies' net incomes because it does not fully cover nursing facilities' costs per Medi-Cal patient. In other words, Medi-Cal patients generally represent a financial loss to nursing facilities. Although the companies' expenditures also grew during this period, the increases in their revenue significantly exceeded the growth in their expenses, allowing the companies to raise their net incomes.

The owners of the three companies we reviewed were also able to earn income—separate from the revenue their nursing facilities earned from Medicare, Medi-Cal, or managed care—when their nursing facilities obtained goods and services from *related parties*, or other businesses that they or their family members owned or

Managed care pays a flat rate for patients regardless of the services they use and receives funding from Medicare, Medi-Cal, and private insurance.

controlled. We found that related-party transactions are common in the industry and are legally allowable. Medi-Cal takes several measures to limit the possibility that it might pay for profits from related-party transactions. The three companies we reviewed paid between \$37.2 million and \$65.7 million to related parties from 2007 through 2015. However, we found that the companies properly disclosed 76 of the 80 potential related-party transactions we reviewed. Furthermore, Health Care Services, through its Medi-Cal audit process, ensured that Medi-Cal did not pay for profits realized from any of the transactions.

Finally, we found that Public Health, Health Planning, and Health Care Services have not coordinated their oversight efforts adequately. For example, the three agencies collect duplicative ownership, facility, and financial information from nursing facilities, creating inefficiencies for both the agencies and the nursing facilities. Additionally, Health Planning and Health Care Services each conduct audits that could be more efficient if the agencies better coordinated their efforts. Improved coordination among the three agencies would also enable them to develop new methods to share information with consumers and stakeholders. To provide a potential model of how this information sharing might work, we developed an interactive data dashboard on our website that shows nursing facility financial information and quality-of-care indicators. If implemented by the agencies, this dashboard or something similar would allow consumers to track the growth of companies and review their performance.

#### **Summary of Selected Recommendations**

#### Legislature

To ensure that the State supports nursing facilities' efforts to improve their quality of care, the Legislature should modify the State's nursing facility quality assurance fee by requiring nursing facilities to demonstrate quality-of-care improvements in order to receive reimbursements of all or some of their quality assurance fee payments. If nursing facilities do not show improvements, Health Care Services should redistribute their quality assurance fee payments to those nursing facilities that have improved.

To ensure that Public Health's oversight results in nursing facilities improving their quality of care, the Legislature should require Public Health to improve its licensing review process and require it to increase citation penalty amounts annually by—at minimum—the cost of inflation.

To ensure that the three state agencies coordinate effectively, increase efficiency, and improve transparency in their collective oversight of nursing facilities, the Legislature should require Health Planning, Public Health, and Health Care Services to collaborate to assess the information that each collects from nursing facilities and to develop a proposal to improve their collection and use of the information.

#### **Public Health**

As the Legislature considers changes to state law, Public Health should take the steps necessary to ensure that it documents adequately its licensure decisions and that it issues citations in a timely manner.

#### **Agency Comments**

Health Care Services and Health Planning agreed with our findings and indicated that they would take the steps necessary to implement our recommendations. In contrast, Public Health disagreed with some of the audit's findings—most significantly that absent effective state oversight, substandard quality of care has continued—and only partially agreed to implement two of our three recommendations. Beginning on page 77 we provide our perspective on Public Health's response to our report.

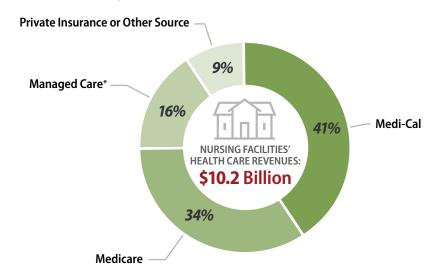
#### INTRODUCTION

#### **Background**

Skilled nursing facilities (nursing facilities) provide 24-hour nursing and support services to tens of thousands of elderly and disabled Californians whose primary need is having skilled inpatient care available on an extended basis. In 2015, 80 percent of the nursing facility patients in California were over the age of 65. Nursing facilities, frequently called *nursing homes*, will be especially important as the population ages and the demand for skilled care rises. The baby boomer generation—marked by a substantial rise in birthrates from 1946 through 1964—began turning 65 in 2011, and by 2029 the entire baby boomer generation will be 65 years old or older. At that point, more than 20 percent of the United States' total population will be over the age of 65. This demand for skilled care adds urgency to the State's need to ensure that nursing facilities provide high-quality care. Nonetheless, recent media reports have highlighted the concerns of consumers and advocates about a number of nursing facility-related issues, including poor care, involuntary evictions, and closures. Often these reports cite the nursing facilities' desire for increased profits as a factor that led to lower quality of care.

In 2015 about 1,100 nursing facilities were located in California, and private owners—including individuals, partnerships, and corporations—owned and operated nearly 88 percent or nearly 1,000 of these facilities. Of the remaining nursing facilities, about 12 percent were operated by nonprofit entities, while fewer than 1 percent were operated by the State. Nursing facilities collect payments for the services they provide from a number of sources, including Medicare, Medi-Cal, private insurance, and patients. Medicare is a federal public health insurance program for individuals over 65, as well as for others with certain disabilities or kidney failure. As a part of the U.S. Social Security Medicaid program, Medi-Cal is funded by a joint partnership between the State and the federal government and is intended to be the payer of last resort after patients exhaust other means of paying for their care. In some cases, nursing facilities collect payments for their services from Medi-Cal or private insurance on a traditional fee-for-service basis, or they collect payments from Medicare. In other cases, nursing facilities collect payments from managed care programs that are funded by Medicare, Medi-Cal, and private insurance. Managed care programs pay flat amounts for patients regardless of the services they use. Figure 1 on the following page shows the proportions that these various sources paid for patient care at nursing facilities in California during facility fiscal year 2015. A facility fiscal year is each individual facility's fiscal year as reported to the Office of Statewide Health Planning and Development (Health Planning), and it varies from facility to facility.

**Figure 1**Medi-Cal and Medicare Were the Primary Sources of Revenue for Nursing Facilities in California in Facility Fiscal Year 2015



Source: California State Auditor's analysis of cost report data from nursing facilities.

 Managed care includes payments for patients covered by private managed care plans as well as for patients enrolled in Medi-Cal and Medicare managed care plans.

Medi-Cal is the primary payer for nursing care in California, accounting for 41 percent of the \$10.2 billion in nursing facilities' health care revenue in facility fiscal year 2015. From Medi-Cal rate years 2006–07 through 2016–17—which extend from August 1 to July 31—the Medi-Cal budget for nursing facilities increased by 31 percent, from \$3.4 billion to \$4.4 billion. Three of the largest private operators of nursing facilities in California—Brius,<sup>3</sup> Longwood Management Corporation (Longwood), and Plum Healthcare Group (Plum)—collectively account for 16 percent of the 109,000 nursing beds in California and 14 percent of the 1,100 nursing facilities. For their facilities' fiscal year 2015, Medi-Cal payments accounted for 37 percent of Brius's revenue, 52 percent of Longwood's revenue, and 39 percent of Plum's revenue. We reviewed these three companies in conducting this audit.

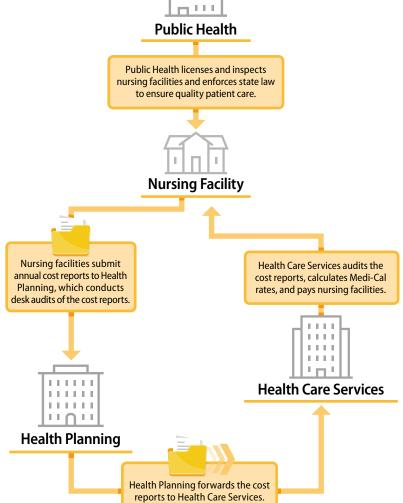
#### State and Federal Agencies Provide Oversight of Nursing Facilities

California assigns oversight responsibilities for nursing facilities to three separate state agencies: the California Department of Public Health (Public Health), Health Planning, and the Department of

<sup>&</sup>lt;sup>3</sup> Brius Management Company is a holding company that is owned by two individuals and that first acquired nursing homes in 2006. Since then these individuals have become affiliated with a number of other businesses and partnerships that own additional nursing facilities. However, many media reports and our legislative audit request refer to one of these individuals and to that individual's nursing facilities collectively as Brius Healthcare Services. To avoid confusion, we use the name Brius in this report to refer to the nursing facilities directly or indirectly and wholly or partially owned by the individual owners of Brius Management Company.

Health Care Services (Health Care Services), as Figure 2 shows. Public Health, through its Center for Health Care Quality, licenses nursing facilities and periodically inspects them to ensure that the facilities are meeting quality-of-care standards. Health Planning collects annually a variety of financial information from nursing facilities and performs limited desk audits of that information. Health Care Services audits the financial data collected by Health Planning, sets each facility's Medi-Cal payment rate, and makes Medi-Cal payments to each facility. Public Health and Health Care Services also conduct investigations into allegations of fraud, abuse, and quality-of-care concerns at nursing facilities.

Figure 2
Public Health, Health Planning, and Health Care Services Oversee Nursing Facilities in California



Source: California State Auditor's analysis of state laws and regulations as well as agency policies and procedures.

At the federal level, the U.S. Centers for Medicare & Medicaid Services (CMS) ensures that California's Medi-Cal program, including its oversight of nursing facilities, meets federal requirements. CMS works with Public Health to ensure that nursing facilities provide adequate quality of care and with Health Care Services to ensure that Medi-Cal payments are appropriate. If nursing facilities fail to achieve substantial compliance with federal regulations, CMS can terminate their participation in Medicare, Medi-Cal, or both. Additionally, the State's Medi-Cal program must meet federal requirements for California to receive federal funding for the program.

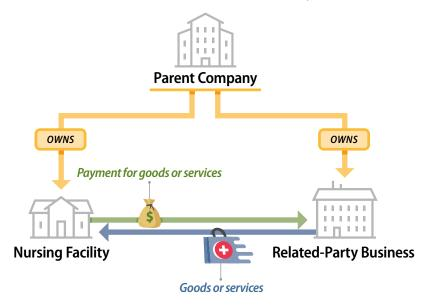
## Nursing Facility Owners Often Obtain Goods and Services From Other Businesses That They or Their Families Own or Control

Nursing facility owners frequently obtain goods and services from related parties, which are other businesses that they or their immediate family members own or control. As Figure 3 shows, a nursing facility can purchase goods or services from a related-party business, which shares with that nursing facility a common owner, which is owned by an immediate family member of the nursing facility owner, or which is controlled by such individuals. For example, related parties may provide to nursing facilities such goods as medical supplies and equipment, pharmaceutical drugs, laundry and linens, and food. Related parties may also provide therapy services, maintenance services, financial consulting, and administrative services, such as accounting and human resources support. Further, nursing facilities frequently lease their buildings from related-party property owners. Nursing facility owners may choose to use related parties for a number of reasons, including creating additional revenue streams, lowering their costs, providing tax benefits, limiting their exposure to liability, and creating operational efficiency by having more control over their suppliers. As Figure 4 on page 10 shows, the three companies we reviewed used related parties for such items as medical supplies, financial services, and administration. The six facilities we reviewed transacted with multiple related-party businesses from facility fiscal years 2014 through 2016. Specifically, Brius engaged in related-party transactions with eight related-party businesses, Plum with two, and Longwood with three.

Federal and state regulations allow nursing facilities to do business with related parties, but because related-party transactions can pose risks, federal regulations and state law establish certain restrictions on such transactions if facilities receive government funds. One risk is that owners will artificially inflate the prices of goods and services to increase their related-party profits and that some of these profits may come from government funds that the facilities use to pay for goods and services. The use of related parties also generally increases the risk of fraud and abuse because it could be easier for a common owner

to engage in fraudulent financial reporting and conceal wrongdoing. However, Medi-Cal mitigates the risk that government funds will pay for related-party profit. This report specifically focuses on nursing facilities' use of state funds through Medi-Cal.

**Figure 3**A Nursing Facility Can Purchase Goods or Services From a Related-Party Business That Has an Owner in Common With the Facility



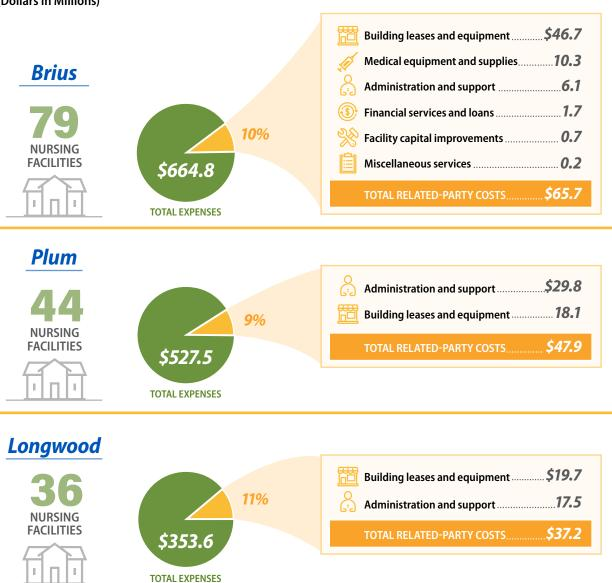
Source: California State Auditor's analysis of federal regulations, CMS's Provider Reimbursement Manual, and related-party transactions with the three companies we reviewed.

Note: The nursing facility and the related-party business can also be related by certain family relationships or by *control*, which exists if an individual or an organization has the power, directly or indirectly, to significantly influence or direct the actions or policies of another organization.

When determining each facility's Medi-Cal payment rate, Health Care Services takes several measures to limit the possibility that Medi-Cal might pay for profits from related-party transactions. We summarize these Medi-Cal safeguards in Table 1 on page 11. For example, before calculating a nursing facility's payment rate, Health Care Services generally disallows and removes owner profits from related-party transactions during its annual audits of nursing facilities' cost reports. Moreover, federal regulations indicate that the cost for such transactions must not exceed the price of comparable transactions procured elsewhere. In addition, Health Care Services separates the facility's audited costs into seven cost categories that we summarize in Figure 5 on page 12. Health Care Services then caps each facility's costs within each cost category at levels consistent with its peers. Finally, to limit costs, meet federal requirements, and stay within the State's budget, Health Care Services proportionately reduces Medi-Cal payments to nursing facilities across the State, essentially ensuring that it does not fully cover any facility's costs for its Medi-Cal patients. According to a technical director from

CMS, about two-thirds of the nation's nursing home residents are on Medicaid—which is called Medi-Cal in California—and nursing facilities generally have to accept these patients to maintain occupancy rates, even if Medicaid does not cover all of the patients' costs. As a result of all these safeguards, it is extremely unlikely that Medi-Cal might pay for owners' profits from artificially inflated related-party transactions.

**Figure 4**In Facility Fiscal Year 2015, the Companies We Reviewed Purchased a Variety of Goods and Services From Related Parties (Dollars in Millions)

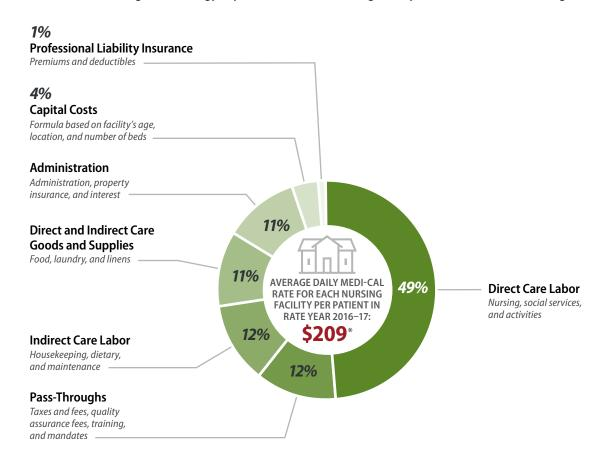


**Table 1**The Medi-Cal Rate-Setting Process Includes Safeguards That Significantly Reduce the Possibility That Medi-Cal Will Pay for Related-Party Profits

MEDI-CAL SAFEGUARD	HOW IT WORKS	INTENDED EFFECT
Financial audits	Health Care Services audits annually each nursing facility's cost reports and adjusts or eliminates any nonallowable or excessive costs, including profits from related-party transactions.	Medi-Cal pays for allowable costs only, and it does not pay for nonallowable related-party profits.
Rate caps, cost categories, and peer groups	<ul> <li>Health Care Services caps Medi-Cal rates by doing the following:</li> <li>Separating allowable expenses into seven cost categories.</li> <li>Assigning each nursing facility to one of seven county-specific peer groups.</li> <li>Comparing costs for nursing facilities in each peer group to set rate caps for each cost category.</li> </ul>	Medi-Cal limits what it pays high-cost nursing facilities in part based on the costs of other facilities in their peer group.
Fair rental value system	Health Care Services replaces a nursing facility's actual capital costs with a formulaic rate that is based on the age of the nursing facility, its geographical location, and its number of beds.	Nursing facility rent, depreciation, and most other capital costs have no impact on Medi-Cal payments.
Ratchet mechanism	Health Care Services reduces proportionately each nursing facility's Medi-Cal rate to ensure that Medi-Cal payments as a whole stay within each rate year's overall Medi-Cal budget.	The ratchet mechanism ensures that any excessive costs, including related-party costs, do not lead to an overall increase in payments beyond an established budget threshold.
Two-year lag in methodology	Medi-Cal pays nursing facilities based on their costs from roughly two years earlier.	If a nursing facility's costs increase, it will be two years before Medi-Cal pays the larger amount. The delay encourages nursing facilities to control or reduce costs, and it reduces their incentive to increase costs through transactions with related parties.

Source: California State Auditor's analysis of Health Care Services' implementation of state law and of state and federal regulations.

Figure 5
The Medi-Cal Rate-Setting Methodology Separates Allowable Nursing Facility Costs Into Seven Cost Categories



Source: California State Auditor's analysis of Medi-Cal rates and the rate-setting methodology for nursing facilities.

\* The Medi-Cal rate is a facility-specific, per-patient daily payment Medi-Cal pays to nursing facilities for their services. We based the percentages and amounts on the average of actual facility-specific, per diem rates for rate year 2016–17.

# The State Has Not Adequately Addressed Ongoing Deficiencies Related to the Quality of Care That Nursing Facilities Provide

#### **Key Points**

- Despite ongoing concerns regarding patient health and safety, serious deficiencies associated with substandard quality of care at California's nursing facilities increased from 2006 through 2015.
- Public Health has not fulfilled one of its key oversight responsibilities—to ensure that
  nursing facilities meet quality-of-care standards. For example, it has not conducted all
  of its required inspections, which are important because they verify whether nursing
  facilities are providing quality care in accordance with state requirements.
- Despite the fact that the Legislature intended that the State's quality assurance fee for nursing facilities be used to incentivize quality-of-care improvements, the State currently does not use it for this purpose.

  The Quality-of-Care Indicators Well

#### Significant Deficiencies Related to the Quality of Care That California's Nursing Facilities Provide Have Persisted for More Than a Decade

In 2007 the Legislature declared that California's public policy is to ensure that nursing facilities provide the highest level of care possible; however, our analysis shows that over the last decade, Public Health has issued an increasing number of serious deficiencies related to substandard quality of care, which we describe in the text box. We analyzed federal deficiencies and state citations because Public Health uses this information to evaluate nursing facility performance and to enforce compliance with state or federal law. 4 When Public Health performs an inspection and identifies that a nursing facility has violated any state or federal law or regulation, it must issue a notice to correct the violation. Public Health issues F-L deficiencies for such federal violations as infection outbreaks, neglect, and abuse, while J-L deficiencies represent the most serious violations. Public Health can also issue state deficiencies for violations of state law;

#### The Quality-of-Care Indicators We Reviewed

Federal F–L deficiencies: This group of deficiencies indicates that Public Health identified that a nursing facility failed to comply with federal requirements, resulting either in a widespread potential for more than minimal harm or in actual harm to patient health and safety.

Federal J–L deficiencies: This group of deficiencies indicates that Public Health identified that a nursing facility failed to comply with federal requirements, causing or likely to cause serious injury, harm, impairment, or death to a resident and warranting immediate corrective action.

State AA, A, and B citations: Public Health issues AA citations when a nursing facility's violation both meets the criteria for an A citation and results in the death of a patient. Public Health issues A citations for conditions, practices, or operations that present an imminent danger or a substantial probability of death or serious harm. B citations encompass a broad range of violation types, including emotional, financial, or actual harm to a patient; violations of patients' rights; a facility's failure to report abuse; or failure to post required public information.

Source: California State Auditor's analysis of federal and state law and the CMS State Operations Manual.

Note: We acknowledge there are many quality-of-care indicators; however, we focused our review on the above indicators because Public Health uses these indicators to evaluate nursing facility performance and to enforce compliance with state or federal law.

We did not perform on-site procedures to test the quality of care in nursing facilities. Rather, we reviewed Public Health's oversight of quality of care in part through analyzing federal deficiencies and state citations that Public Health issued as part of its enforcement responsibilities. Deficiencies and citations are two of several quality-of-care indicators that can be measured, but we focused our review on these indicators due to their direct connection to Public Health's ongoing oversight responsibilities. We discuss other quality-of-care indicators we reviewed throughout this section.

however, we focused our review on federal deficiencies. After Public Health issues a federal deficiency, it can also choose to issue a state citation if it determines the federal deficiency warrants a state citation.

We found that from 2006 through 2015, the number of both F–L and J–L deficiencies that Public Health identified increased, as shown in Table 2. Over the same period, the number of nursing facility beds industrywide did not change significantly, and this fact eliminates a potential cause for the increase in deficiencies. We are particularly concerned with the 35 percent increase in J–L deficiencies, which Public Health refers to as *immediate jeopardies*. These deficiencies represent facility noncompliance that did or could have resulted in serious injury, harm, or impairment to patients, including death. For each year from 2006 through 2015, Public Health issued between 28 and 94 J–L deficiencies, with the total number of J–L deficiencies exceeding 500 for this period.

**Table 2**Quality-of-Care Indicators Related to Federal Deficiencies Increased From 2006 Through 2015

	CITATIONS INDUSTRYWIDE		
QUALITY-OF-CARE INDICATOR	2006	2015	PERCENTAGE CHANGE FROM 2006 THROUGH 2015
Federal F–L deficiencies	445	585	↑ 31% INCREASE
Federal J–L deficiencies	46	62	↑ <b>35</b> % INCREASE
State citations	459	302	↓ <b>34</b> % DECREASE

NUMBERS OF DEFICIENCIES OF

Source: California State Auditor's analysis of Public Health's deficiency and citation data.

Note: The numbers of deficiencies and citations represent Public Health's identifications of federal requirement violations. Public Health identifies F–L deficiencies for such situations as infection outbreaks, patient neglect, and patient abuse, with J–L deficiencies indicating the most concerning violations. We limited citation data to AA, A, and B citations—generally associated with harm to nursing home patients—because these citations correspond to the most egregious violations. Interestingly, from 2006 through 2015, the total number of nursing facility beds in California did not change significantly, so variations in numbers of beds could not have caused the notable fluctuations in the numbers of deficiencies and citations industrywide.

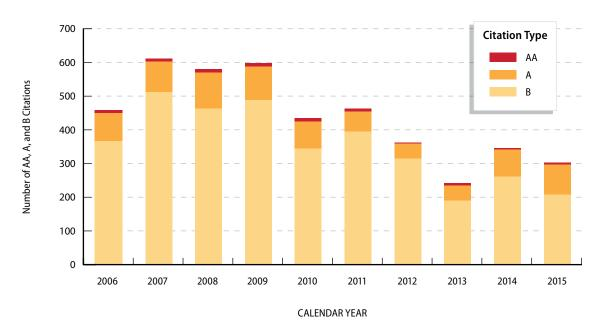
We are also concerned that while the number of federal deficiencies Public Health identified increased, the total number of state citations it issued decreased.<sup>5</sup> After it identifies a federal deficiency, Public Health determines whether that deficiency warrants a state citation in addition to a recommendation for a federal enforcement

We focused our review on AA, A, and B citations because they are the most egregious. Therefore, when we use the term citation in this report, we are referring to these specific citation types.

remedy, such as denial of Medi-Cal and Medicare payments or a requirement for additional training. A citation requires the nursing facility to pay a state penalty. The monetary penalties associated with citations increase in amount based on the severity of the violations. Citations can serve as additional deterrents to ensure that nursing facilities do not allow the same violations to recur in the future.

Nonetheless, according to Public Health's data, it issued citations for only 15 percent of its inspections that found J-L deficiencies the most serious deficiencies—from 2006 through 2015. Moreover, Public Health also significantly reduced the number of citations it issued from 2006 through 2015, as Figure 6 shows. When we asked Public Health why it did not issue more citations for J-L deficiencies, the chief of field operations for long-term care stated that although the criteria for federal J–L deficiencies and state citations align, the burden of proof required for state citations is higher than for federal J-L deficiencies. She also acknowledged that Public Health has not recently analyzed citation issuance to assess trends in state enforcement or causes associated with those trends. Overall, we are concerned that when Public Health does not issue citations for I–L deficiencies and penalize nursing facilities for their failures, Public Health decreases its effectiveness in ensuring that nursing facilities provide quality patient care.

**Figure 6**From 2006 Through 2015, Public Health Significantly Reduced the Number of AA, A, and B Citations It Issued to Nursing Facilities



Source: California State Auditor's analysis of Public Health's citations data.

Quality-of-care trends may also be attributable to Public Health's increasing its enforcement by issuing more federal deficiencies. Specifically, according to the assistant deputy director of Public Health's Center for Health Care Quality, the increase in federal deficiencies and decrease in state citations is more a measure of changes to Public Health's oversight and not necessarily an indicator of changes to the quality of care in the industry. He went on to state that Public Health issues fewer state citations because it believes that federal deficiencies have more immediate consequences for nursing facilities and can result in higher penalty amounts. Regardless, state law gives Public Health the ability to issue state citations for federal deficiencies, and, in a July 2010 letter, it informed nursing facilities that it would consider doing so for all F–L and J–L deficiencies it identified.

When we analyzed the three quality-of-care indicators described in the text box on page 13 for the three companies we reviewed, we found that Plum and Longwood compare favorably to the rest of the industry in California and that Brius received more federal deficiencies and state citations compared to the rest of the industry. In Table 3 we summarize the performance of the three companies and the industry as a whole by each indicator depicted as an average over a 10-year period. In a separate analysis, we found that the number of F-L and J-L deficiencies per 100 beds increased for all three companies since 2006, whereas the number of citations per 100 beds decreased for Plum and Longwood but increased for Brius. When we shared these results with Brius, the owner stated that he believes the vast majority of facilities he purchases are distressed facilities that, without intervention, would be forced to close due to financial or regulatory problems. He went on to state that this business model leads to a higher number of deficiencies due to the condition of the facilities and the significant time it takes to turn them around. Nonetheless, even if some of this increase in deficiencies is attributable to Public Health's increasing its enforcement efforts or due to the condition of facilities upon purchase, these deficiencies still represent instances in which Public Health identified substandard quality of care.

We also analyzed California's performance on other nationally tracked quality-of-care indicators and found that although the State performed well for certain indicators, room for improvement exists. Specifically, we assessed California's performance on several indicators CMS tracks nationally, including some that CMS uses to develop its five-star quality rating system—a resource CMS established to help consumers, their families, and caregivers compare nursing homes more easily. We found that according to CMS data from February 2018, California ranked in the top 10 best states for such indicators as total nurse staffing hours per patient per day. Compared to most other states, California also had a

We found that the number of substandard care deficiencies per 100 beds increased for all three companies.

lower percentage of short-term residents with pressure ulcers and a lower percentage of long-term residents who fall and experience major injuries. However, California was below the national average on such indicators as the percentage of residents who were physically restrained and the percentage of short-term residents who were successfully discharged into the community. Additionally, 22 percent or 260 of California's nursing homes received either one- or two-star ratings from CMS in February 2018. A two-star rating indicates that a nursing home is below average and a one-star rating indicates that a nursing home is much below average. Part of the reason that California nursing homes have low ratings is the high number of deficiencies they receive.

**Table 3**The 10-Year Average Performance for the Quality-of-Care Indicators We Reviewed for the Three Companies

QUALITY-OF-CARE INDICATOR	BRIUS	PLUM	LONGWOOD	ALL FACILITIES IN THE INDUSTRY
Federal F–L deficiencies per 100 beds	.60	.33	.30	.46
Federal J–L deficiencies per 100 beds	.13	.04	.02	.05
State citations per 100 beds	.52	.35	.29	.41

Source: California State Auditor's analysis of cost report data and Public Health's deficiency and citation data.

Note: Using each facility's final cost report for each year, we calculated the number of patient beds for each company. A smaller number indicates a better score.

## Public Health Has Not Taken Adequate Action to Increase the Quality of Care That Nursing Facilities Provide

Public Health's actions are inadequate to ensure that nursing facilities provide improved quality of care. The mission for Public Health's Center for Health Care Quality is to protect patient safety and ensure quality care for all patients in health facilities, including nursing facilities. It also supports CMS by ensuring federal recertification of nursing facilities for participation in Medi-Cal and Medicare. However, the Center for Health Care Quality has not adequately fulfilled all of its oversight responsibilities related to approving nursing facility licensure applications, ensuring that Public Health's district offices periodically inspect nursing facilities, and issuing citations and penalties. Our review of Public Health's oversight demonstrated the need for Public Health to improve its performance in each of these areas.

## Because of Its Poorly Defined Review Process and Inadequate Documentation, Public Health's Licensing Decisions Appear Inconsistent

Public Health's licensing decisions appear inconsistent because of its poorly defined review process and inadequate documentation. When Public Health receives an application for a company that wants to operate additional nursing facilities, it must perform a comprehensive review of the applicant—the company and the individuals involved in the company's management—to determine whether it has historically operated facilities in compliance with federal and state requirements. To assist Public Health in its determination of compliance, which contributes to its decision to approve or deny an application, analysts develop compliance histories that document all of the federal F–L deficiencies, state citations, and substantiated complaints an applicant's facilities have received. However, we found that the compliance histories the analysts generated are often incomplete and that the reviews performed by Public Health sometimes appear inconsistent because its process did not clarify an applicants' ability to comply with federal and state requirements. Public Health also has not adequately documented the factors it used or how it used them when making decisions to approve or deny applications, and this inadequate documentation made it difficult for us to understand Public Health's decisions. We summarize the licensing review process and our concerns with the review process in Table 4.

We analyzed Public Health's licensing review process from 2013 through 2015 for 10 applications submitted by the three companies we reviewed. Specifically, we reviewed five Brius applications, three Longwood applications, and two Plum applications. For nine of the applications, the companies submitted additional applications seeking approval to manage between one and four additional facilities at the same time as the applications we reviewed. For the remaining application we reviewed, Brius sought approval to manage 18 additional nursing facilities that Brius's owner acquired from bankruptcy; the applications associated with these facilities are currently pending. When the companies submitted to Public Health the applications we reviewed, they already owned and operated many facilities. Ultimately, Public Health approved the applications for Longwood and Plum, but it approved only one of the Brius applications we reviewed. Public Health denied three of the Brius applications, and one application is currently pending.

However, based on the documentation available in Public Health's files, it is difficult for us to understand its decisions to approve or deny some of the applications we reviewed. For example, for one of the two Plum applications, Public Health's compliance histories contain no information about the owners of Plum. According to the chief of field operations for long-term care, Public Health believes an analyst produced and reviewed a compliance history but did not print the

Public Health has not adequately documented the factors it used or how it used them when making decisions to approve or deny applications.

compliance history and include it in the file for this application. Using the information that was available in the file and additional information subsequently provided by Public Health, we were unable to confirm whether it assessed Plum's compliance history before approving Plum's application to operate two additional facilities.

**Table 4**We Have Many Concerns About Public Health's Licensing Review Process

PUBLIC HEALTH'S LICENSING PROCESS	CONCERNS ABOUT THE PROCESS	SCORECARD
Public Health reviews the applications it receives for completeness, accuracy, clarity, and consistency.	Public Health's analysts generally documented their reviews of the 10 licensing applications we assessed.	<b>√</b>
An analyst creates compliance histories for all facilities associated with the company that applies to operate a nursing facility and develops compliance histories for the applicant's owners, board of directors, partners, managers, and members.	Nine of the 10 compliance histories we assessed were incomplete because Public Health did not document that it reviewed the compliance histories for the applicants, or for their owners, board of directors, partners, managers, or members.	X
To complete the compliance history, the analyst counts the number of federal deficiencies, state citations, and substantiated complaints issued to each of the applicant's related facilities for the three preceding years.	Although the analyst compiles these data, the analyst does not develop an overall score or rating to guide Public Health's decision making.	X
The analyst assesses whether the applicant demonstrated its ability to comply with Public Health's rules and regulations.	Public Health has not specified the application elements that would demonstrate a company's ability to comply.	X
An analyst and the unit manager approve the application or submit it for additional review by higher-level management, such as the deputy director of licensing and certification.	There is no objective threshold indicating when an analyst, the unit manager, or both should elevate reviews to higher-level management.	X
If higher-level management reviews the application, they can consider any additional factors that are relevant, such as CMS five-star ratings, the applicant's size and growth pattern, the applicant's noncompliance with laws overseen by other agencies like Health Care Services, and federal or state enforcement actions, such as penalties or the withholding of Medi-Cal payments.	Public Health has not defined or documented in policy, procedures, or regulations the additional factors its higher-level management may consider or how it may use them in making licensing decisions. Although higher-level management stated that their approval and denial decisions were sometimes based on these factors, the use of these factors is not adequately documented.	X

Sources: California State Auditor's analyses of state law; Public Health's compliance history procedures; compliance history files for 10 licensing applications associated with Brius, Plum, and Longwood from 2013 through 2015; Public Health denial letters; and discussions with Public Health analysts and higher-level management.

✓ = We had minimal concerns about this part of the process.

X = We had significant concerns about this part of the process.

Moreover, it was difficult for us to determine the factors Public Health used to make its licensing decisions because its files do not specify or include documentation concerning all of the factors it considered. These omissions are especially important because the files we reviewed indicate that some applicants had relatively similar compliance histories in terms of federal F–L deficiencies and number of state citations, based on the data Public Health analysts collected at the time of their review, but received different licensing decisions from Public Health. For example, when it

applied to operate one additional facility in 2014, Brius appeared to have performance similar to that of Longwood, which applied to operate one additional facility during that same year, and of Plum, which applied to operate two facilities in September 2015. According to the documentation in their application files, these companies demonstrated similar performance for two indicators: the percentage of facilities owned by the applicants that had F–L deficiencies or state citations.

When we asked Public Health why it approved the Longwood and Plum applications and denied Brius's even though Public Health's documentation indicates that the applicants appeared to have similar performance on the above indicators, Public Health stated that management bases its licensing decisions not only on an applicant's compliance history but also on a broad range of other factors. We include some of these factors in Table 4. However, because Public Health did not adequately document its use of these factors in the 10 cases we reviewed, it is not apparent whether and to what extent these factors may have affected its final decisions. Therefore, although Public Health asserted that its final decision related to the Brius application was justified because of such additional factors as enforcement actions that Health Care Services had taken against Brius, we could not reach the same conclusion using the documents available in the file. Without adequate documentation, Public Health risks exposing itself unnecessarily to litigation from nursing facility applicants.

Without adequate documentation, Public Health risks exposing itself unnecessarily to litigation from nursing facility applicants.

We believe that Public Health should develop a defined review process in which it reviews the same components for each applicant and applies minimum standards that would be appropriate for that class of facility. For example, Public Health could set thresholds for the number and severity of deficiencies and citations that would require an analyst to flag an application for additional review by higher-level management, who would then be responsible for reviewing the compliance history developed by the analyst. Higher-level management would also be able to determine whether any additional factors, such as those described in Table 4, support an approval or denial of the application. After Public Health's management apply their professional judgment to determine whether to approve or deny a licensing application, they would then need to ensure that they adequately document their justification for that decision.

The term class of facility refers to facilities that are similarly situated. In other words, Public Health could use a standardized approach for facilities in a particular class because those nursing facilities share significant characteristics, such as their financial health or the sizes of their facilities in terms of patient beds.

When we shared these findings with Public Health, it acknowledged the lack of adequate documentation and agreed it needed to make improvements to the licensing review process. Although Public Health also agreed that it needs to set an objective threshold that would elevate potentially concerning applications to higher-level management for review, it expressed concerns about how to develop this threshold. Moreover, it was also concerned about our recommendation that it document all of the factors it might consider when reviewing an application. However, as a regulatory agency, Public Health needs to be transparent about its decision making. Moreover, we believe that Public Health, through collaboration with stakeholders, is capable of developing a complete list of factors and that it should work with the Legislature to codify this review process including the factors it will consider. Legislative action will be the most efficient and effective way for Public Health and stakeholders to agree on how it should assess companies seeking to operate additional nursing facilities in the future.

#### Public Health Has Failed to Perform Relicensing Inspections, as State Law Requires

Public Health has prioritized conducting federal recertification inspections over performing required state relicensing inspections, which ensure that nursing facilities comply with state laws. Public Health has consistently conducted federal recertification inspections, which are necessary for nursing facilities to continue their participation in Medicare and Medi-Cal. However, according to one of the Center for Health Care Quality's chiefs of field operations, Public Health has not consistently performed state relicensing inspections that are required no less than once every two years. For example, we found that Public Health had not performed in a timely manner the state relicensing inspections for three of the six facilities we reviewed. Additionally, since 2015 Public Health has failed to perform relicensing inspections for most nursing facilities in Los Angeles County, which is home to roughly 32 percent of the State's total nursing facilities. Specifically, Public Health contracted with Los Angeles County in 2015 to perform health facility oversight, but it failed to include relicensing inspections in the agreement.

State relicensing inspections are important because they ensure that nursing facilities are providing quality care in accordance with state law and regulatory requirements. Federal recertification inspections do not address some state requirements, and, in some cases, federal requirements are less stringent than state requirements. For example, state law establishes patient admission requirements for nursing facilities and prohibits nursing facilities from retaliating against patients or employees if they file complaints related to care, services, or conditions at the facilities. Furthermore, state

Since 2015 Public Health has failed to perform relicensing inspections for most nursing facilities in Los Angeles County, which is home to roughly 32 percent of the State's total nursing facilities. law sets forth additional nursing training requirements. Because federal inspections do not ensure that facilities are meeting these requirements, nursing facilities' noncompliance with state requirements likely remains unchecked when Public Health fails to perform relicensing inspections.

Part of the challenge Public Health faces is that state and federal timelines for certification and licensure inspections are not aligned. A federal recertification inspection of a nursing facility must occur no later than 15 months since the last federal inspection, while state law requires Public Health to conduct its state relicensing inspection no less than once every 24 months. Effective in 2007, the Legislature authorized Public Health to conduct dual-purpose inspections that assess both federal and state requirements. According to the chief of field operations for long-term care, Public Health strives to conduct all certification and licensure inspections concurrently, but the misalignment of federal and state timelines prevents Public Health from achieving this goal. In fact, when we looked at the number of state relicensing inspections performed statewide in 2015 and 2016, we found that Public Health performed only 464 of the approximately 1,100 relicensing inspections that should have taken place during that time. If the Legislature required state relicensing inspections every 30 months, thus aligning state timelines with federal timelines, Public Health would be able to schedule its relicensing inspections more efficiently.

We found that Public Health performed only 464 of the approximately 1,100 relicensing inspections that should have taken place during 2015 and 2016.

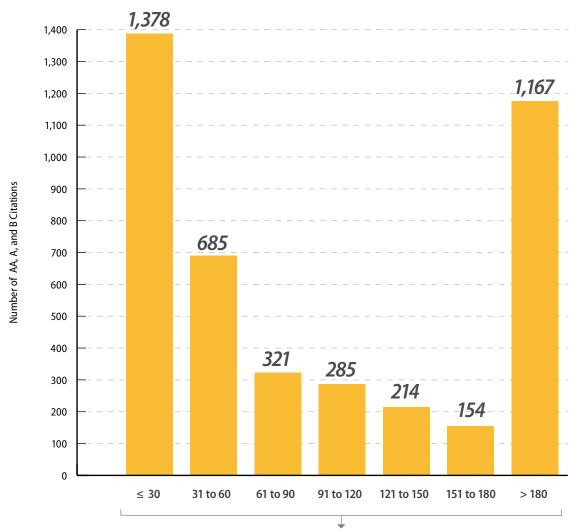
#### Public Health Has Not Ensured That It Issues Citations in a Timely Manner and That Its Penalty Amounts Present Adequate Financial Disincentives

Not only has the number of Public Health citations declined—as discussed on page 15—but Public Health has also struggled to issue citations in a timely manner. State law requires that if Public Health determines a citation is warranted, it must issue that citation within 30 days after completing its investigation. However, Figure 7 shows that from 2006 through 2015, Public Health issued more than 1,100 citations at least six months after it identified the deficiencies. This delay is problematic because, according to a Public Health process improvement assessment, a lack of timeliness can have a negative impact on the process of producing a defensible citation.

Additionally, state penalties do not adequately deter facilities from providing substandard care in part because state law reduces a state penalty amount if nursing facilities pay them quickly. Although Public Health assessed more than \$28 million in penalties for citations issued from 2006 through 2015, it collected only about \$17 million, or 59 percent, of the total amount assessed. The reduced collection amount occurred in part because a nursing facility

that does not contest its citation and makes the payment within 15 to 30 days, depending on the type of citation, pays a reduced citation amount. For example, nursing facilities paid penalties for 46 percent of their citations within required time frames and therefore received a 35 percent discount. In addition, nursing facilities appealed an additional 36 percent of all citations, and Public Health subsequently reduced the penalties for 57 percent of the appealed citations. Given the magnitude of these reductions, we are concerned that state law may not create an adequate deterrent for nursing facilities providing substandard quality of care.

**Figure 7**From 2006 Through 2015, Public Health Frequently Issued Citations to Nursing Facilities Months After It Identified the Deficiencies



Number of days between the final date of inspection on which Public Health identified the deficiency and the date Public Health issued the citation

Finally, Public Health did not implement our 2010 audit recommendation that it should adjust penalty amounts for inflation, even though doing so could increase its revenue for quality improvement programs. Specifically, in our June 2010 audit report titled Department of Public Health: It Reported Inaccurate Financial Information and Can Likely Increase Revenues for the State and Federal Health Facilities Citation Penalties Accounts, Report 2010-108, we recommended that Public Health seek legislation authorizing it to revise citation amounts based on the Consumer Price Index. Although in 2011 the Legislature increased the maximum penalty amounts for B citations from \$1,000 to \$2,000, it last updated penalty amounts for AA and A citations in 2000, and inflation has risen by 46 percent since then. Since October 2013, Public Health has consistently stated in its annual response to our recommendations that the AA and A penalty amounts are adequate and that it will not pursue legislation to increase the penalty amounts. However, if the Legislature revised existing penalty amounts for inflation, a \$100,000 fine—the maximum state penalty amount for a violation resulting in patient death—would increase to \$146,000. Higher fines that at least increase with inflation are more likely to create a disincentive for providing inadequate patient care.

## Legislative Changes Are Necessary to Improve the Quality of Care That Nursing Facilities Provide

As indicated earlier, deficiencies related to substandard quality of care in nursing facilities have increased over the past decade. Nonetheless, evidence suggests that when the State takes action and provides financial incentives, nursing facilities respond by improving the level of care they provide. Therefore, we believe the Legislature should expand upon the State's existing quality incentive program, which provides limited payments to a relatively small number of nursing facilities. Specifically, in addition to continuing the existing program's payments, the State could use a quality assurance fee that nursing facilities currently pay to create new financial incentives that more facilities would receive and that might better motivate these facilities to improve their quality of care.

#### Most Facilities Do Not Receive the State's Quality Program Payments

The State's efforts to improve nursing facilities through financial incentives have had a limited effect, in part because the incentives have represented only a small portion of the Medi-Cal funds the nursing facilities receive. Specifically, in 2010 state law required Health Care Services to develop the Quality and Accountability Supplemental Payment System (quality program) to incentivize nursing facilities to implement quality improvements.

We summarize the quality program in the text box. However, on average, quality program payments represented only 2 percent of the more than \$4 billion in average annual Medi-Cal reimbursements that Health Care Services paid to nursing facilities from fiscal years 2013–14 through 2016–17. For example, for fiscal year 2016–17, Health Care Services issued nursing facilities \$88 million in quality program payments, but it paid them more than \$4.4 billion in total Medi-Cal reimbursements.

Moreover, since the State implemented the quality program in 2012, around 66 percent of nursing facilities have been ineligible or did not qualify each vear, often because their overall scores were too low or because they received citations from Public Health. As a result, only 191 of about 1,100 nursing facilities qualified for quality program improvement payments in fiscal year 2014–15. More specifically, for fiscal year 2014–15, 23 of the 32 nursing facilities Longwood owned for the entire year were ineligible for program participation or did not qualify to receive program funds. Thus, 72 percent of Longwood's nursing facilities did not receive incentive payments. Similarly, 69 percent of Plum's nursing facilities and 71 percent of Brius's nursing facilities did not receive incentive payments.

Additionally, the quality program does not provide the neediest nursing facilities adequate financial incentives to improve, even though these nursing facilities are more likely to need financial support to invest in quality improvements. According to the quality program coordinator, Public Health is aware that using the incentive scores alone to award quality program payments can result in

the distribution of most funds to nursing facilities that are already performing well. To help mitigate this concern, Public Health and Health Care Services also provide improvement payments to nursing facilities whose performance has improved from the previous year. However, Public Health and Health Care Services allocate only 10 percent of total quality program funds toward improvement payments. Therefore, since fiscal year 2013–14, only 17 percent of nursing facilities at most qualified to receive improvement payments, which ranged from a total of \$8.8 million to \$9 million per year. This amount equated to an average of \$49,000 for each of the 180 nursing facilities that received payments in fiscal year 2016–17. Thus, these improvement payments may not

#### The State's Quality Program

**Entity roles:** Public Health scores each nursing facility based on quality-of-care measures, such as nursing hours per patient per day. Public Health provides this information to Health Care Services, which distributes the quality program payments.

**Total payment amounts:** From fiscal years 2013–14 through 2016–17, the quality program payments to nursing facilities totaled between \$88 million and \$90 million annually.

Incentive payments: Health Care Services uses 90 percent of the quality program funding to reward nursing facilities that have high overall quality scores. Public Health assigns a score based on a facility's performance against the statewide averages for each quality measure. Health Care Services calculates payments using a tiered system in which only qualified facilities that score more than half the points possible are eligible for payments.

Improvement payments: Health Care Services uses 10 percent of the quality program funding to reward nursing facilities whose incentive scores improved from the preceding year. To qualify for an incentive payment, a nursing facility must rank above the 20th percentile for all qualified facilities.

**Current funding:** The State funds the quality program through four main sources: General Fund appropriation, penalties Public Health has assessed on facilities for inadequate staffing levels, excess dollars from Medi-Cal's professional liability insurance payments, and federal matching money.

Source: California State Auditor's analysis of the quality program, Public Health's and Health Care Services' quality program webpages, quality program documents, and state law.

be adequate to incentivize nursing facilities with limited resources to make quality-of-care investments, especially if they lack assurance that doing so will result in additional funding. In fact, the quality program coordinator indicated that lower-performing nursing facilities did not improve enough to qualify for improvement payments for four years.

Ultimately, even though we have concerns about the limited funds the quality program awards and the number of nursing facilities that qualify to participate, evidence indicates that the quality program has resulted in improved quality of care for the metrics it considers. From fiscal years 2013–14 through 2015–16, the quality program considered nine quality-of-care metrics, including the prevalence of pressure ulcers and the percentage of patients who are physically restrained. We found that since the quality program's implementation, the average performance of nursing facilities for each of the nine measures has improved by as much as 50 percent. This performance is a strong indicator that financial incentives can lead to improved quality of care. However, because of the quality program's budgetary limitations, it does not offer a financial incentive for broad-based improvement across all areas of quality of care.

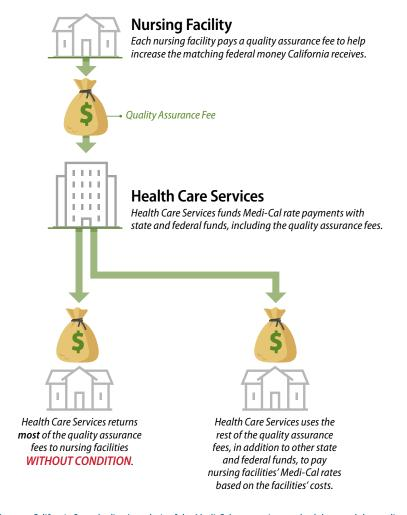
According to the quality program coordinator, the quality program must limit the number of eligible nursing facilities because of budgetary constraints. He further stated that if Public Health increased the percentage of nursing facilities eligible for quality program payments, it would need to reduce the value of those payments, thereby making the incentives less attractive for nursing facility owners.

## The Legislature Could Redirect Over \$330 Million in Quality Assurance Fees Toward Increased Quality Incentives

The State currently assesses a quality assurance fee on nursing facilities, a significant portion of which it could use for quality improvement incentives. In 2004 the Legislature passed Assembly Bill 1629, which imposed a quality assurance fee on nursing facilities. According to this state law, the quality assurance fee is meant to obtain additional federal funding for the Medi-Cal program, provide additional reimbursements to nursing facilities, and support quality improvement efforts at nursing facilities. Figure 8 shows how the State reimburses nursing facilities for most of their quality assurance fees with no conditions, while it incorporates the remaining funds into the overall funding amount for Medi-Cal. For fiscal year 2016–17, Health Care Services expected to collect \$521 million in quality assurance fees from nursing facilities as well as an equal amount of federal matching funds, and it anticipated reimbursing those nursing facilities about

\$335 million with no conditions. It used the remaining \$186 million and the federal matching funds to support the overall Medi-Cal budget; therefore, Health Care Services distributed this funding among all nursing facilities to cover their costs.

**Figure 8**The State Returns Most of Nursing Facilities' Quality Assurance Fees to the Facilities Without Condition



Source: California State Auditor's analysis of the Medi-Cal rate-setting methodology and the quality assurance fee.

The State currently uses the quality assurance fee to obtain federal matching funds in order to increase payments to nursing facilities but not to incentivize quality improvements. To this end, when it adopted the regulations to implement the quality assurance fee, Health Care Services accepted a proposal by long-term care stakeholders ensuring that nursing facilities would be refunded a portion of the funds generated by the fee based on the number

of Medi-Cal patients in the nursing facilities. If the State instead used the \$335 million in quality assurance fees for new quality improvement incentives, the funds could help improve the quality of care throughout the State. If the State had paired this \$335 million with the previously discussed \$88 million from the quality program payments that the State paid to facilities in fiscal year 2016–17, California would have spent about \$423 million for that year on quality incentive programs.

Therefore, the Legislature should amend the law that established the quality assurance fee to require that Health Care Services use quality assurance fees to improve quality of care in nursing facilities rather than return these fees to the facilities without condition. When we shared this finding with Health Care Services, it agreed with the recommendation. The \$335 million represents a notable amount of total Medi-Cal nursing facility payments, equaling 8 percent of the total \$4.4 billion in rate year 2016–17. In addition, as we show in Table 5, total quality assurance fee payments represent a significant percentage of each company's net income—ranging from 29 percent for Plum to 52 percent for Brius. Consequently, these companies would have a strong incentive to participate in the new program and improve their quality of care in order to continue to receive these funds.

**Table 5**Quality Assurance Fee Payments Represent Significant Portions of the Net Incomes of the Three Companies We Reviewed (Dollars in Millions)

COMPANY	NET INCOME	QUALITY ASSURANCE FEE PAYMENTS	QUALITY ASSURANCE FEES AS A PERCENTAGE OF NET INCOME	PERCENTAGE OF FACILITIES ABOVE QUALITY THRESHOLD*	QUALITY ASSURANCE FEE PAYMENTS AT RISK <sup>†</sup>
Brius	\$35.2	\$18.4	52%	25%	\$7.4
Longwood	42.2	14.3	34	28	4.9
Plum	53.8	15.5	29	23	3.6

These three companies could lose between \$3.6 million and \$7.4 million if their nursing facilities did not meet a hypothetical quality threshold of 0.4 substandard care deficiencies per bed.

Source: California State Auditor's analysis of cost reports, Medi-Cal rate schedules, and Public Health's deficiency data.

Note: Net income numbers come from each company's cost reports for facility fiscal year ending in 2015, quality assurance fee payments are from rate year 2014–15, and the percentages of facilities above the quality threshold comes from 2015 Public Health data.

<sup>\*</sup> We judgmentally selected a threshold of 0.4 F–L deficiencies per bed as the quality threshold for this analysis. Between 2006 and 2015, the number of F–L deficiencies per 100 beds for all California facilities was 0.46. A lower score indicates better performance. In other words, nursing facilities above the quality threshold would not receive quality assurance fee payments under this model.

<sup>†</sup> For the three companies we reviewed, we calculated the quality assurance fee payments at risk by adding up the total quality assurance fee amounts that Health Care Services expected to return to each nursing facility that exceeded our quality threshold.

Establishing an incentive structure like the one we suggest would likely begin with setting targets for specific quality improvement indicators. For example, the Legislature could set a target of 0.4 F–L deficiencies per 100 beds and subsequently eliminate the reimbursement of the quality assurance fee payment to every nursing facility that did not meet that target. For Brius, this particular target would mean that 20 of its nursing facilities would not have received fee reimbursements totaling \$7.4 million in rate year 2014–15 as shown in Table 5, and this amount would have reduced Brius's net income by 21 percent to a total of \$27.8 million.

If the Legislature believes that the total elimination of quality assurance fee payments for nursing facilities that do not meet quality improvement targets would be overly burdensome, it could require Health Care Services to reimburse a percentage of the fee—such as 10 percent—without condition and require nursing facilities to meet quality improvement targets as a condition to receive the remaining 90 percent. However, the Legislature also needs to ensure that payment amounts are large enough to incentivize nursing facilities to improve their quality of care.

Although changing how the State distributes quality assurance fees will need CMS's approval, CMS told us that our proposed incentive structure is feasible if the State meets certain requirements. For example, a CMS accountant and fiscal management specialist explained that Health Care Services would need to work with CMS and various stakeholders to develop a new Medi-Cal quality assurance fee reimbursement methodology that meets federal requirements and ensures adequate access to care. However, precedent exists for this policy change; other states, including Indiana, Ohio, and Tennessee, have used funding that was equivalent to quality assurance fees to incentivize quality improvements. Thus, adopting this sort of incentive structure appears to be a viable option for improving quality of care in California.

During our research of other states' quality incentive programs, we identified several best practices for the Legislature to consider. For example, a new quality incentive program in California could follow a model used by Tennessee and have a transition period to allow both the State and nursing facilities to understand how the methodology will affect them. California could also consider offering grants similar to those for a program in Minnesota, in which the state provides funds to supplement the investments that private companies make to improve patient quality of care. Furthermore, a CMS study conducted on states' quality incentive programs recommends that such programs start with goals that most facilities can achieve and then increase its quality standards gradually—an approach that a program in Ohio used. Additionally, the report recommends that states design their new programs so that more facilities can participate and benefit from the

Although changing how the State distributes quality assurance fees will need CMS's approval, CMS told us that our proposed incentive structure is feasible if the State meets certain requirements.

incentive payments. Specifically, the new programs should give weight to nursing facilities' improvements toward meeting overall quality standards and reward those facilities that can demonstrate they have made investments toward improving care.

As the State develops these standards, it may identify classes of facilities that should qualify for exceptions. For example, some nursing facilities located in rural regions or owned by small businesses may need to qualify for exceptions because significant reductions in their funding could affect patient access to quality care. The State will also need to ensure that nursing facilities with large numbers of Medi-Cal patients receive enough funding to support their quality improvements because, as we state in the Introduction, Medi-Cal does not cover all the facilities' costs for patient care. Considering that the Legislature must reauthorize the Medi-Cal rate-setting methodology by July 2020, we believe this is an opportune moment to have broad policy discussions with stakeholders regarding how to incentivize quality-of-care improvements in California's nursing facilities.

#### Recommendations

#### Legislature

To ensure that Public Health's oversight results in nursing facilities improving their quality of care, the Legislature should do the following:

- Require Public Health to develop by November 2018 a proposal for legislative consideration that outlines the factors it will consider when approving or denying applications from nursing facilities of the same class based on each applicant's ability to provide quality patient care. This proposal should outline the specific criteria—including relevant quality-of-care metrics—that Public Health will consider and the specific thresholds at which higher-level management must approve decisions. Public Health should review its proposal with its stakeholders before forwarding it to the Legislature. The Legislature should codify Public Health's proposal as appropriate.
- Require Public Health to conduct state and federal inspections concurrently by aligning federal and state timelines. Specifically, because federal inspections must occur no later than 15 months since the last federal inspection, the Legislature should require that state inspections occur every 30 months.

• Require that Public Health increase citation penalty amounts annually by—at a minimum—the cost of inflation.

To ensure that the State supports and encourages nursing facilities' efforts to improve their quality of care, the Legislature should modify the quality assurance fee by requiring nursing facilities to demonstrate quality-of-care improvements to receive all or some of their quality assurance fee payments. If nursing facilities do not demonstrate adequate quality-of-care improvements, Health Care Services should redistribute their quality assurance fee payments to those nursing facilities that have improved. In modifying this program, the Legislature should consider the best practices we identify on page 29 and the feedback that Health Care Services receives from stakeholders.

#### **Public Health**

As the Legislature considers changes to state law, Public Health should take the steps necessary to ensure that its oversight results in nursing facilities improving their quality of care by doing the following:

- Amend its application licensing reviews by developing a defined process that specifies how an analyst will determine whether an applicant has demonstrated its ability to comply with state and federal requirements. This process also needs to ensure that analysts conduct complete and standardized reviews of each nursing facility application within each class of facility. Specifically, these processes should clearly outline what factors analysts will consider when determining whether an applicant is in compliance, how analysts will weigh those factors for each class of facility, and what objective thresholds will prompt analysts to elevate applications for review and approval by higher-level management. Additionally, Public Health should document the additional factors higher-level management will consider if applications are elevated for their review to ensure that Public Health conducts standardized reviews of nursing facility applications of the same class. Finally, Public Health should develop processes ensuring that it documents its decisions adequately.
- Ensure that it issues citations in a timely manner, especially for immediate jeopardy deficiencies.

Blank page inserted for reproduction purposes only.

### The Net Incomes and Use of Related Parties Rose Over the Past Decade for the Three Companies We Reviewed

#### **Key Points**

- The net incomes of the three companies we reviewed increased dramatically over the past decade as they acquired additional facilities.
- Owners of nursing facilities can legally receive income not only through their nursing facilities but also through the related-party businesses they or an immediate family member own or control. We found that the nursing facilities properly disclosed on their annual cost reports 76 of the 80 transactions we reviewed and that Medi-Cal did not pay for any related-party profits for these transactions.
- Health Care Services has consistently fulfilled its responsibilities related to financial oversight, including conducting on-site audits of nursing facilities and eliminating nonallowable costs from the nursing facilities' cost reports.

### The Net Incomes of the Three Companies We Reviewed Increased Significantly Over the Past Decade

For the three companies we reviewed, our analysis shows that as these three companies grew in size, their net incomes—which the text box defines increased by tens of millions of dollars. Specifically, as we show in Figure 9 on the following page, all three companies made less than \$10 million in net income in facility fiscal year 2006, but by facility fiscal year 2015 their net incomes had increased to between \$35.2 million and \$53.8 million. Our analysis showed that the sources of the largest increases in the companies' revenue—and thus the most likely sources of their net incomes—were Medicare and managed care. As we describe in the Introduction, Medi-Cal is not likely to contribute significantly to companies' net incomes because it does not fully cover facilities' costs per Medi-Cal patient. Although the companies' expenses also grew during this period, the increases in their revenue significantly exceeded the growth in their expenses, allowing the companies' net incomes to rise.

#### **Terms Related to Nursing Facility Finances**

**Net Income**—The difference between a nursing facility's revenue and expenses for a given period.

**Revenue**—The amount a nursing facility earned through its health care operations.

**Expense**—The amount a nursing facility spent on its health care operations.

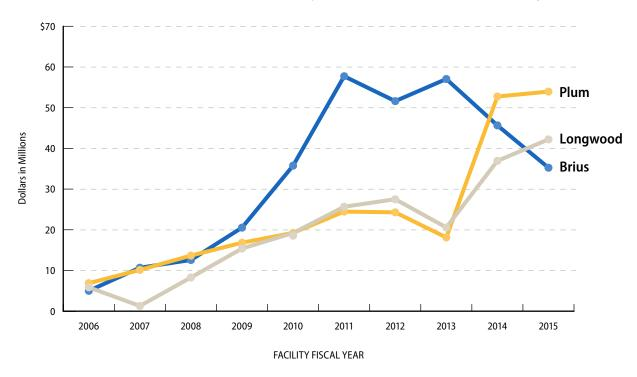
**Retained Earnings**—The accumulated total of the nursing facility's net income minus the amount distributed to its owners.

**Distributions**—The amount of net income that the nursing facility distributed to its owners during the period.

Source: California State Auditor's analysis of nursing facilities' annual cost reports submitted to Health Planning.

Figure 9

Over a 10-Year Period, the Net Incomes of the Three Companies We Reviewed Increased Substantially



Source: California State Auditor's analysis of revenue and expense data from each nursing facility's annual cost reports for the three companies we reviewed.

Note: We define a nursing facility's net income as the difference between the nursing facility's revenue and expenses during a specified period.

Our analysis of the three companies we reviewed indicates that there is a strong statistical correlation between their net incomes and the number of patient beds in their facilities. In other words, these large companies benefit by increasing in scale. Plum increased its number of patient beds by 306 percent from 2006 through 2015, while its net income grew by 682 percent. Similarly, Brius increased its number of patient beds by 1,102 percent during this period, while its net income rose by 604 percent. However, because Brius's increase in patient beds has outpaced its increase in overall net income, the company is unique among the three companies we reviewed in that its net income per bed has decreased from \$7,200 per bed in 2006 to \$4,200 per bed in 2015. Table 6 shows these changes in the number of patient beds for each company and for the industry statewide from 2006 through 2015. As the three companies we reviewed acquired additional nursing facilities from facility fiscal years 2006 through 2015, the number of patient beds in the rest of the industry decreased.

As net income increased for these three large companies over a 10-year period, the net income for the rest of the industry in the State decreased dramatically from more than \$160 million in net income in facility fiscal year 2006 to less than \$75 million

in facility fiscal year 2015. It is not entirely clear what caused the decrease in industry net income during this time. We spoke to industry experts, and they noted potential explanations, including changes to Medicare, modifications to nursing facility lease structures, and economic fluctuations. Part of the explanation may also be that as the three large companies we reviewed were expanding, the percentage of California nursing facilities that reported a net loss on their cost reports—those whose expenses outpaced their revenue—increased. Specifically, according to our analysis, 34 percent of nursing facilities not owned by the three large companies we reviewed reported negative net incomes on their cost reports during facility fiscal year 2006. However, by facility fiscal year 2015, this number had increased to 43 percent. In comparison, only 23 percent of Brius's facilities, 3 percent of Longwood's facilities, and 7 percent of Plum's facilities had negative net incomes in facility fiscal year 2015.

**Table 6**The Three Companies We Reviewed Accounted for an Increasing Number of Patient Beds Since 2006

COMPANY	2006	2007	2008	2009	2010	2011	2012	2013	2014	2015	TOTAL CHANGE
Brius	692	1,220	1,747	2,352	3,922	4,810	5,746	6,066	6,412	8,318	INCREASE
Percentage Increase ↑ or ↓ (Decrease)	-	↑ 76%	↑ 43%	↑ 35%	↑ 67%	↑ 23%	↑ 19%	↑ 6%	↑6%	↑ 30%	<b>1,102</b> %
Longwood	3,852	3,857	3,857	3,954	3,953	3,953	3,953	3,953	3,937	4,181	INCREASE
Percentage Increase ↑ or ↓ (Decrease)	-	0%	0%	↑ 3%	0%	0%	0%	0%	0%	↑ 6%	↑ <b>9</b> %
Plum	1,247	1,674	1,992	2,168	2,168	4,716	4,787	4,787	5,127	5,057	INCREASE
Percentage Increase ↑ or ↓ (Decrease)	-	↑ 34%	↑ 19%	↑9%	0%	<b>↑ 118%</b>	↑ 2%	0%	↑ 7%	↓ (1%)	↑ 306%
Other Facilities in the Industry	102,892	101,796	100,508	99,720	98,757	95,026	94,189	93,758	92,609	91,052	DECREASE
Percentage Increase ↑ or ↓ (Decrease)	_	↓ (1%)	↓ (1%)	↓ (1%)	↓ (1%)	↓ (4%)	↓ (1%)	0%	↓ (1%)	↓ (2%)	<b>↓ (12%)</b>

Source: California State Auditor's analysis of nursing facility cost report data.

Note: We calculated the number of patient beds using each facility's final cost report each year.

Companies can use their income for a variety of purposes, including retaining their earnings for future investments and paying distributions to owners or investors. Because retained earnings can build over time, they can be significantly higher than

a company's annual net income and can go toward such purposes as quality-of-care improvements. Plum, for example, had a higher proportion of retained earnings than did Brius or Longwood in facility fiscal year 2015, and Plum also distributed less to its owners, as shown in Figure 10. When we talked to Plum, the chief financial officer stated that this approach was part of the company's investment strategy and that the company has since used a portion of those earnings to invest in 10 additional facilities. In contrast, facilities owned by Longwood distributed \$36.1 million of their income to their owners in facility fiscal year 2015, and Brius facilities reported \$10.6 million in distributions in that same year.

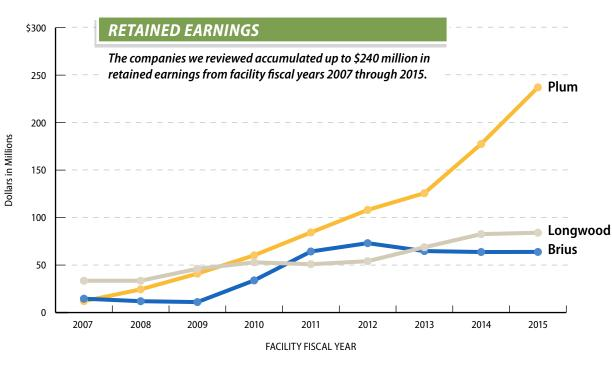
## The Three Companies We Reviewed Earned Income From Related Parties, and This Practice Is Legally Allowable and Common in the Industry

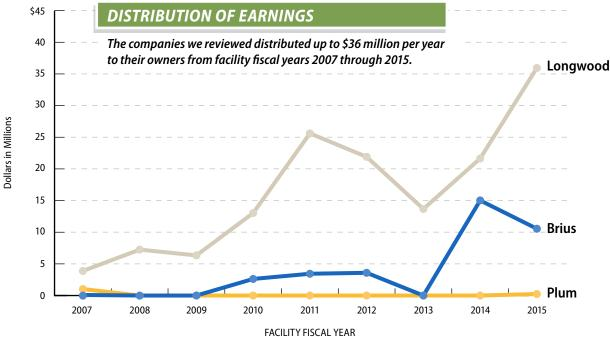
Owners of nursing facilities can legally receive income not only through their nursing facilities, but also through *related party* businesses they or an immediate family member own or control. Companies that receive Medi-Cal payments may use related-party transactions as long as they disclose the transactions in the annual cost reports that they submit to Health Planning. However, the costs that Medi-Cal reimburses for these transactions can neither include owner profits nor can they exceed the prices of comparable goods or services that could be procured elsewhere. The Introduction explains that related party businesses provide goods or services to a nursing facility. From facility fiscal years 2007 through 2015, the total amount that nursing facilities in California spent on goods and services they purchased from related parties rose 66 percent, from \$604.5 million in facility fiscal year 2007 to more than \$1 billion in facility fiscal year 2015, according to the annual cost reports the nursing facilities submitted to Health Planning.

The amount that the three companies we reviewed spent on related-party goods and services also generally rose from facility fiscal years 2007 through 2015, as Figure 11 on page 38 shows. For example, in facility fiscal year 2015, nursing facilities owned by Plum spent nearly \$48 million on goods and services they purchased from related parties, while Brius's nursing facilities spent \$65.7 million on purchases from related parties. Brius increased its related-party expenses per patient bed about 600 percent, from \$1,100 in facility fiscal year 2007 to \$7,900 in facility fiscal year 2015. At the same time, Plum increased its related-party expenses by more than 155 percent, from \$3,700 per bed in facility fiscal year 2007 to \$9,500 per bed in facility fiscal year 2015. It is important to note that because nursing facilities and related-party businesses can have multiple owners, we cannot attribute the entire amounts of any related-party expenses to specific owners based on an analysis of the annual cost reports. Further, we are unable to determine how much of the nursing facilities' related-party

expenses represent income for the owners because the cost reports do not include this information, and related-party businesses have their own expenses.

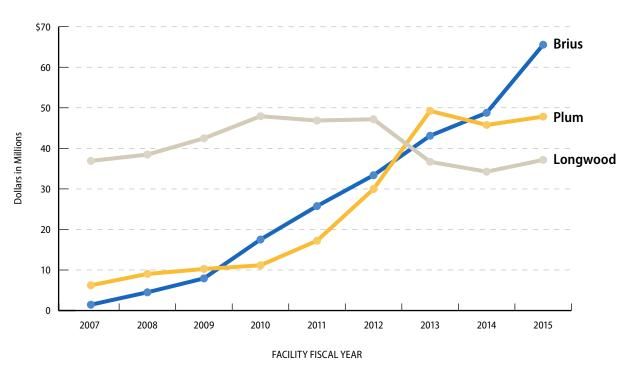
**Figure 10**Companies Can Retain Earnings or Distribute Them to Their Owners





Source: California State Auditor's analysis of nursing facilities' annual cost reports.

Figure 11
The Related-Party Expenses for the Three Companies We Reviewed Generally Increased From Facility Fiscal Years 2007 Through 2015



Source: California State Auditor's analysis of the three companies' related-party expenses from each of their nursing facility's annual cost reports.

Although the revenue earned by these related-party businesses represents additional earning opportunities for their owners, state law ensures that the use of related parties is extremely unlikely to increase the amounts of Medi-Cal payments that nursing facilities receive. An example involving Brius illustrates how owners can make money directly from related parties. In facility fiscal year 2015, Brius's 79 facilities paid a total of \$3.5 million to Boardwalk West Financial Services (Boardwalk)—a related party that provides financial consultation services. Further, the two Brius facilities we reviewed in detail paid a total of \$108,000 to Boardwalk in facility fiscal year 2015. In the same year, Boardwalk's owner also earned income through owner distributions from Brius's nursing facilities; however, he did not collect a salary from the nursing facilities we reviewed. Our analysis also showed that the owner properly disclosed these related-party transactions and that Medi-Cal has not paid for the costs related to Boardwalk.

Additionally, as Table 7 on page 40 shows, many of the nursing facilities owned by the three companies we reviewed engaged in related-party leases. However, under state law, Health Care Services does not pay for leases based on the amounts specified in the leases; instead, as

Table 1 on page 11 in the Introduction shows, it bases the rate it pays for a particular nursing facility's building lease on that facility's age, geographical location, and number of patient beds. This process helps ensure that Medi-Cal does not pay for potentially inflated lease costs. Table 7 on the following page includes lease information reported by nursing facilities owned by the three companies we reviewed. In some instances, an operations company—such as the Point Loma nursing facility—leased a property from a related-party property company that owned the building, land, and equipment in question. In other instances, however, a related-party property company leased property from an unrelated party and then subleased the property to a nursing facility operations company, such as the Seaview nursing facility. The use of related-party leases allows companies to receive money from nursing facilities while reducing the facilities' exposure to financial liabilities, such as false claims settlements or punitive damages settlements. Further, according to one of the founders of a company we spoke with, lenders often require that a separate company own the property to protect their lenders' collateral. Regardless of the structure, these related-party leases are allowable, and controls exist to ensure that Medi-Cal does not pay for any potentially inflated lease costs.

Of the three companies we reviewed, Brius alone reported on its annual cost reports interest on related-party loans during the past three years. Specifically, SR Capital and YTR Capital each provided the Brius nursing facilities we reviewed with a revolving line of credit for up to \$5 million at 10 percent interest. The total amount of interest the nursing facilities paid varied depending on the outstanding balances; from facility fiscal years 2014 through 2016, the highest amount of total interest we saw for the nursing facilities we reviewed was \$10,500. Interest rates for a business's line of credit can vary depending on myriad factors, such as the borrower's credit history, the characteristics of the business, and whether the loan is secured by collateral. Although the nursing facilities might have been able to find lower rates through the open market, the available information suggests that the interest rates for the Brius nursing facilities we reviewed were not unreasonable and were within legal limits. Furthermore, we found that Brius appropriately reported its related-party loans on its annual cost reports and did not claim the interest for Medi-Cal reimbursement.

When we reviewed a selection of related-party transactions, we determined that the companies we reviewed had properly disclosed in their cost reports the majority of the transactions. Specifically, we selected for the three companies a total of 80 potential related-party transactions from facility fiscal years 2014 through 2016 to assess

The companies we reviewed had properly disclosed in their cost reports the majority of the related-party transactions we reviewed.

Leases may include assets, such as buildings, equipment, property improvements, and land.

whether the companies properly recorded the transactions. We found that the companies properly disclosed 76 of the 80 transactions we reviewed, and we did not find any transactions for which the companies lacked sufficient documentation. Plum disclosed all of its related-party transactions in its annual cost reports. Brius, on the other hand, did not disclose a related-party transaction totaling \$6,900 in medical equipment rentals. According to a partner at the company that prepares the cost reports for Brius, his company overlooked the transaction, so it was not disclosed as it should have been. However, because Health Care Services eliminated those costs during its annual audit process, the undisclosed transaction has not increased the Medi-Cal funding that Brius received.

**Table 7**Most Brius, Plum, and Longwood Nursing Facilities Have Leased Property From Related Parties (Dollars in Millions)

		2006	2007	2008	2009	2010	2011	2012	2013	2014	2015
Brius	Number of facilities with related-party leases	NA	NA	NA	NA	9	18	32	34	44	67
	Percentage of company's facilities with related-party leases	NA	NA	NA	NA	25%	40%	60%	61%	75%	85%
	Total spent on related-party leases*	NA	NA	NA	NA	\$6	\$12	\$25	\$29	\$36	\$47
Plum	Number of facilities with related-party leases	NA	NA	NA	NA	NA	NA	31	33	35	34
	Percentage of company's facilities with related-party leases	NA	NA	NA	NA	NA	NA	74%	79%	80%	77%
	Total spent on related-party leases*	NA	NA	NA	NA	NA	NA	\$6	\$19	\$18	\$18
Longwood	Number of facilities with related-party leases	27	26	27	28	28	29	28	28	28	29
	Percentage of company's facilities with related-party leases	84%	81%	84%	85%	85%	88%	85%	85%	85%	81%
	Total spent on related-party leases*	\$18	\$18	\$18	\$18	\$20	\$19	\$20	\$19	\$19	\$20

Source: California State Auditor's analysis of Brius, Plum, and Longwood nursing facilities' fiscal years 2006 through 2015 annual cost reports.

NA = The company's facilities did not report any related-party leases in their annual cost reports.

<sup>\*</sup> This total includes lease and rental expenses relating to buildings, equipment, and property improvements.

Additionally, Longwood did not properly disclose a total of three related-party transactions. In two of the three transactions, Longwood did not report accurately the total related-party transaction amounts—\$38,200 and \$87,900—for facility maintenance and dietician services. According to Longwood's chief financial officer, Longwood facilities only partially reported the expenses to this related party in the related-party reporting fields of the annual cost report, but reported the total expense as an adjustment for Medi-Cal reimbursement in another page of the cost report. The third improperly disclosed related-party transaction was for \$1.5 million in owner salary. Longwood's chief financial officer indicated that he does not know why this payment was not disclosed as a related-party transaction. However, Longwood eliminated in their submitted annual cost reports these costs for Medi-Cal reimbursements; thus, the failure to disclose the three related-party transactions did not increase the Medi-Cal funding that Longwood received.

Considerable debate exists about the benefits and drawbacks of related-party transactions. According to nursing home owners, related-party business structures can create efficiencies, reduce the number of disputes with vendors, and minimize taxes, while industry publications have argued that they can reduce liability for the nursing facility owners. However, some advocates for nursing facility residents have contended that related-party transactions obscure the amounts of income that facility owners make and complicate the plight of injured residents who attempt to collect damages through courts. Nevertheless, even though the companies we reviewed have steadily increased their use of related parties in recent years, we found no evidence that these transactions were either illegal or resulted in increased costs to the State. Moreover, we did not identify any significant statistical correlation between the amounts paid to related parties and the quality-of-care indicators we reviewed for the three companies.

## Health Care Services Has Fulfilled Its Responsibilities Related to Overseeing Medi-Cal Payments to Nursing Facilities

We analyzed Health Care Services' audits of nursing facilities and related adjustments and found that it performed its audit function adequately. State law requires that Health Care Services audit annually every nursing facility that receives Medi-Cal funds and that it conduct an on-site audit of each facility at least once every three years. During the three-year period we reviewed, Health Care Services had a 99 percent or higher rate of complying with these requirements, and it conducted more than 3,000 audits of more than 1,000 facilities.

We did not identify any significant statistical correlation between the amounts paid to related parties and the quality-of-care indicators we reviewed for the three companies.

Furthermore, during its audit process, Health Care Services eliminated related-party profits and other nonallowable expenses from the Medi-Cal rates it paid the nursing facilities. Table 8 shows our selections of two nursing facilities owned by each of the three companies we reviewed and summarizes how Health Care Services' audits of the facilities' fiscal year 2014 related-party costs factored into the Medi-Cal rates the State paid the facilities for rate year 2016–17. For example, Plum reported nearly \$563,000 in related-party costs in facility fiscal year 2014 for its Redwood Cove facility, but it self-adjusted almost \$390,000 of that amount. During its audit process, Health Care Services identified and eliminated another \$127,000 of nonallowable related-party costs, leaving only \$46,000 in related-party costs that it included in Redwood Cove's Medi-Cal rate. In another instance, for five Brius facilities we reviewed, Health Care Services eliminated for the three-year period reviewed almost \$12 million in claimed costs, \$11 million of which was for related-party transactions that Health Care Services determined were not reimbursable.8

**Table 8**Health Care Services Significantly Reduced Nursing Facilities' Fiscal Year 2014 Related-Party Costs Before Setting Medi-Cal Rates

		BRIUS		PL	UM	LONGWOOD	
		POINT LOMA	SEAVIEW	REDWOOD COVE	VILLA LAS PALMAS	BURBANK HEALTHCARE	MAGNOLIA
Step 1 Nursing facilities reported their total related-party costs	1	\$1,600,900	\$1,028,200	\$562,900	\$859,500	\$1,920,700	\$951,700
Step 2 Nursing facilities adjusted their cost reports to remove nonallowable related-party costs	-	(1,354,500)	(839,700)	(389,600)	(395,800)	(1,086,300)	(531,200)
Step 3 Health Care Services audited the cost reports and eliminated additional related-party costs*	-	(246,400)	(188,500)	(127,300)	(306,400)	(118,600)	(60,100)
Result Health Care Services used the remaining related-party costs when setting nursing facilities' Medi-Cal rates	=	\$0	\$0	\$46,000	\$157,300	\$715,800	\$360,400

Sources: California State Auditor's analysis of six nursing facilities' fiscal year 2014 annual cost reports and Health Care Services' audit reports.

<sup>\*</sup> Health Care Services eliminates costs for reasons such as removing related-party profits or because the nursing facility could not provide sufficient documentation.

<sup>&</sup>lt;sup>8</sup> Brius and Health Care Services are disputing adjustment amounts.

Although Health Care Services is meeting its obligations related to the audits it conducts, the Legislature could make Health Care Services' process more efficient by requiring nursing facilities that engage related parties in transactions of significant value to submit the related parties' profit and loss statements with the nursing facilities' annual cost reports. Connecticut requires nursing facilities to include in their cost reports a profit and loss statement from each related-party business that received \$50,000 or more for goods or services that it provided to the nursing facilities that year. Health Care Services' branch chief of financial audits indicated that requiring nursing facilities to submit such profit and loss statements would assist Health Care Services' auditors—who assess the allowability of costs—in determining the actual costs of related-party transactions. However, Health Care Services' authority is codified in law, and this change would require legislative action.

#### Recommendation

#### Legislature

The Legislature should require nursing facilities to submit annually their related-parties' profit and loss statements to Health Care Services when total transactions exceed a specified monetary threshold. The purpose of these statements would be to assist Health Care Services in its audits.

Blank page inserted for reproduction purposes only.

# State Agencies Have Not Always Coordinated Their Oversight Efforts or Ensured the Accuracy and Usefulness of Publicly Available Data

#### **Key Points**

- The three state oversight agencies' processes for collecting and auditing or reviewing nursing facility information are duplicative. By increasing their coordination, the agencies could ensure more effectively the best use of resources.
- Health Planning has not ensured that the format of the annual cost reports allows
  nursing facilities to fully and clearly report information about their related-party
  transactions. It also has not ensured that nursing facilities report how much they have
  reinvested into quality-of-care improvements.
- Although Public Health's recently implemented consumer website for researching and
  comparing nursing facilities is user-friendly, the website does not provide complete
  and accurate information on nursing facilities' ownership or inspection results, thus
  impeding consumers' ability to make informed decisions.

## The Three State Oversight Agencies' Processes for Collecting, Auditing, and Reviewing Nursing Facility Information Are Duplicative and Inefficient

As Table 9 on the following page shows, Health Planning, Public Health, and Health Care Services collect duplicative information related to nursing facility ownership and finances. This replication of effort is inefficient for both the nursing facilities and the State. For example, state law requires nursing facilities to submit their ownership information to Public Health as part of the licensing process, and state regulations also require facilities to submit ownership information to Health Planning. Furthermore, when Public Health receives licensing information from facilities, it manually enters the information into its tracking system and forwards printed copies of nursing facilities' licenses to Health Planning, which then manually enters that license information into its own separate tracking system. Health Planning's program audit manager stated that Health Planning allocates approximately 450 staff hours per year to process the license information for nursing facilities. He also stated that Health Planning would find it beneficial to have electronic copies of license information. According to Public Health, it was not aware that Health Planning wanted electronic copies of license information, but Public Health can provide the electronic licensing information upon request from Health Planning.

Further, two of the State's oversight agencies—Health Planning and Health Care Services—perform audits of duplicative nursing facility information; however, Health Planning's audits fall short of meeting their assigned purpose. State law requires Health Planning to conduct audits on annual cost reports submitted by nursing facilities—it conducts these analyses as desk audits. According to Health Planning's program audit manager, the purpose of the audits is to ensure that the information that the nursing facilities report is uniform, accurate, and complete. However, in our review of Health Planning's audited cost reports, we found that 4,000 of 12,400 audited cost reports, or 32 percent, were incomplete and did not include facility ownership information. According to the program audit manager, some facilities may leave report fields blank when

certain reporting requirements do not apply to them. He further stated that when a facility reports certain information improperly in an audited cost report, Health Planning will attempt to address the issue with the report preparer, and, if the issue is not resolved, Health Planning may delete the improperly reported information and instead leave the field blank. Furthermore, Health Planning does not require supporting documentation to verify information reported in the annual cost reports. The program audit manager stated that Health Planning's lack of resources and the number of facilities Health Planning must audit restrict its ability to enforce reporting compliance. As previously discussed, state law also requires that Health Care Services audit annually every nursing facility that receives Medi-Cal funds and that these audits include a review of facility ownership information. Because this ownership review is similar to the information review that is part of Health Planning's desk audits, opportunities exist for these two state agencies to increase coordination.

**Table 9**The State Requires Nursing Facilities to Submit the Same Information to Multiple Agencies

Information Collected From Nursing Facilities	HEALTH PLANNING	PUBLIC HEALTH	HEALTH CARE SERVICES
Names of individuals with 5% or more interest	•	•	
Legal name of the facility	•	•	
Name of parent company	•	•	
Names of governing board officers and members	•	•	
Name of facility administrator	•	•	
Name of management company	•	•	
Notification of change of ownership	•	•	
Number of licensed beds	•	•	
Revenue and expenses	•		•
Documentation supporting related-party transactions	•		•
Tasks Performed by Multiple State Agencies			
Auditing or reviewing ownership information for accuracy	•	•	•
Auditing financial information for accuracy	•		•

Source: California State Auditor's analysis of Health Planning's cost reports, Public Health's licensing applications, and Health Care Services' and Health Planning's audit procedures and a selection of their audits.

We believe the three state agencies could increase efficiencies and reduce costs if they reviewed their respective roles and responsibilities to determine whether the current oversight structure is efficient. The review should include an assessment of the potential for increased information sharing and auditing. This type of coordination is not unprecedented. Specifically, Health Care Services has an agreement with Public Health in which Public Health provides Health Care Services information regarding nursing facilities' ownership so that the nursing facilities do not have to provide this information to both state agencies. The three state agencies should develop a working group composed of representatives from each entity to determine how to divide responsibilities most efficiently. When we shared this recommendation with the three state agencies, they did not oppose working together to coordinate these efforts.

Finally, using the information Health Planning and Public Health collect from nursing facilities, the State could create an online dashboard that allows the public to easily understand each nursing facility's and company's quality of care and its financial health. In Figure 12 on the following page, we present an example of what this dashboard could look like; it shows the financial information and quality-of-care indicators for each of the three companies we reviewed and the rest of the industry. Further, our website (www.auditor.ca.gov) includes an interactive version of this same dashboard. We believe a dashboard of this kind would prove helpful not just to Health Planning, Public Health, and Health Care Services, but also to stakeholders. Furthermore, the transparency and accessibility of the information on the dashboard would enhance the accountability of nursing facilities and their owners and could motivate them to improve their quality of care. Health Planning and Health Care Services agreed that a tool of this kind would be useful; Public Health declined to comment.

## Health Planning Has Not Ensured That the Format for Annual Cost Reports Allows Nursing Facilities to Clearly Detail Their Related-Party Transactions

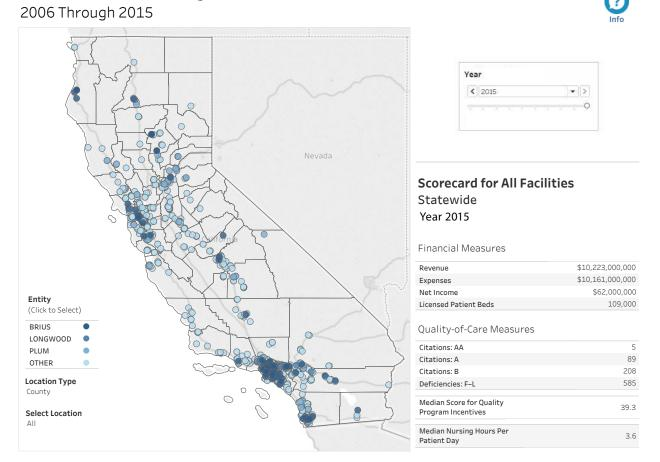
Health Planning can improve the transparency of related-party and nursing facility information by reformatting the annual cost reports that nursing facilities submit. The annual cost report's current format does not always provide stakeholders with sufficient information about the transactions nursing facilities conduct with related parties. Specifically, even though Health Planning requires nursing facilities to report in their annual cost reports all related-party transactions, the cost report template contains only five lines for this information. According to Health Planning, nursing facilities did not often conduct business with related parties at the time it created the cost report template; therefore, five lines were sufficient. However, as the nursing facility industry has evolved and facilities' use of related parties has increased, Health Planning has not amended its form to include

The three state agencies should develop a working group composed of representatives from each entity to determine how to divide responsibilities most efficiently.

additional lines for related-party transactions. Instead, according to Health Planning's program audit manager, it instructs nursing facilities to report the related parties with the largest total transactions and, if necessary, to group together the remaining related-party transactions onto the last line. As a result, understanding all of a nursing facility's related-party transactions based on its cost reports is often impossible. In fact, we found 1,260, or 10 percent, of 12,430 annual cost reports in which nursing facilities did not completely disclose related-party transactions from 2005 through 2016 because of the limited number of lines. For example, Point Loma reported \$177,100 in related-party transactions in its 2014 cost report by indicating it made payments to a related party for "various" supplies in "various" account titles. However, we found that the nursing facility paid the related party \$147,200 for nursing expenses, \$26,300 for patient supplies, and \$3,600 for food for the facility.

**Figure 12**The State Could Create an Online Dashboard That Would Allow the Public to Better Understand Nursing Facilities' Financial Health and Quality of Care

## Financial Health and Quality of Care California's Skilled Nursing Facilities



Source: California State Auditor's analysis of nursing facility revenue and expenditure data and of quality-of-care measures.

Note: Our website includes an interactive version of this dashboard. See www.auditor.ca.gov/reports/2017-109/supplemental.html

In looking to other states for best practices, we found that Illinois provides related-party supplemental schedules to allow nursing facilities to report all of their transactions involving related entities. To ensure that nursing facilities in California similarly report all related-party transactions, Health Planning should update the cost report template to allow facilities to report an unlimited number of entries. Health Planning agrees with this recommendation and stated that it plans to update the annual cost report format to increase the number of reporting lines for related-party transactions. However, the annual cost-reporting requirements are incorporated in Health Planning's regulations, and changes to the reporting requirements require a regulatory process change.

Furthermore, the current format of the annual cost report makes it difficult for stakeholders—such as the Legislature, families, or other interested parties—to understand how much of a particular related-party transaction that a nursing facility claimed for Medi-Cal reimbursement. The current format displays on different report pages the reporting fields for related-party transactions. Specifically, Health Planning requires nursing facilities to report on a separate schedule any adjustments they made to related-party transactions for Medi-Cal reimbursements, so these adjustments do not appear near the original transactions and do not explicitly state which related-party transactions the facilities adjusted. For example, in its facility fiscal year 2016 cost report, Redwood Cove Healthcare Center (Redwood Cove)—a Plum facility—reported on the related-party schedule a \$332,000 related-party transaction for administrative services. It then reported on a different schedule its multiple adjustments to a related-party transaction but did not specify which related-party transaction it had adjusted. According to our analysis, Redwood Cove actually adjusted from \$332,000 to \$218,000—a decrease of more than \$114,000—the amount it claimed for Medi-Cal reimbursement for the specific transaction we reviewed. However, reaching this conclusion took considerable research on our part.

Again, we looked to other states for best practices, and we found that Connecticut requires each nursing facility to report the amount of a related-party transaction next to the amount it has claimed for reimbursement. To provide stakeholders with accessible information about related-party transactions and assurance that Medi-Cal has not paid for related-party profits, Health Planning should update the format of the annual cost report to enable nursing facilities to report on a single schedule the amounts of related-party transactions and the adjustments they made to those amounts. Health Planning agrees with this recommendation, and Health Planning's program audit manager stated that with coordination between Health Planning and Health Care Services, Health Planning can consolidate the information onto a single supplemental page.

The current format of the annual cost report makes it difficult for stakeholders to understand how much of a particular related-party transaction that a nursing facility claimed for Medi-Cal reimbursement.

California's current template for annual cost reports does not allow a nursing facility to indicate clearly how much of its net income or retained earnings it reinvests into quality-of-care improvements.

Finally, California's current template for annual cost reports does not allow a nursing facility to indicate clearly how much of its net income or retained earnings it reinvests into quality-of-care improvements. For example, although the cost report format provides a field for nursing facilities to report their net incomes, it does not clearly communicate how much of those net incomes facilities have reinvested into quality-of-care improvements. In conjunction with the recommended incentive structure discussed on page 28, Health Planning should add a schedule to the annual cost report on which nursing facilities must document the amount they reinvest into quality-of-care improvements. This requirement would hold nursing facilities publicly accountable for such reinvestments. However, Health Planning would need to seek a regulatory change to incorporate this schedule in its cost reports. Health Planning's program manager stated that this schedule for nursing facilities could benefit the public and that a similar effort for nonprofit hospitals is in place and can be used as a template for this recommended schedule.

## Public Health Does Not Consistently Publish Complete Data, Which Hinders Consumers' Abilities to Reach Informed Conclusions

Although Public Health presently provides information about nursing facilities to consumers through two websites—the historic Health Facilities Consumer Information System (HFCIS) and the new Cal Health Find—the combined information contained on the two websites is not complete. Public Health recently developed Cal Health Find, which will eventually replace HFCIS. Cal Health Find is an innovative and user-friendly resource that incorporates tools that allow consumers to easily search for nursing facilities by location, compare those facilities, view facilities' performance, and file complaints.

However, our review of the completeness of inspection results for nursing facilities available on both HFCIS and Cal Health Find revealed that Public Health does not consistently provide this information on either platform. For example, we were unable to locate on either website two of the 27 inspections, or 7 percent, that we selected for review. In addition, we could not find 13 of the 27 inspections on Cal Health Find. The lack of complete inspection information is problematic because it violates federal requirements that Public Health must provide links to facility inspections on its website, and it also reduces the public's ability to assess the quality of care provided by nursing facilities. The owner of Brius also expressed concerns that in the past Brius has demonstrated to Public Health instances of inaccuracies in the database and therefore he is concerned about the accuracy and reliability of publicly available data.

Moreover, Cal Health Find does not clearly present the chain of ownership in some companies' complex corporate structures, and the information that the website presents can at times be misleading. For example, during our audit, the ownership information that Cal Health Find displayed for the two Plum nursing facilities we reviewed did not indicate that Plum was the parent company for these facilities. Further, Cal Health Find's ownership information for one of Brius's nursing facilities included 35 separate entries, many of which were contradictory or duplicative. For example, the entries indicated that three separate owners collectively held 241 percent ownership interest in one of the facility's parent companies. Ultimately, if Public Health's publicly available data do not allow consumers to discern whether particular companies own nursing facilities, those consumers will lack potentially important information that would allow them to make informed decisions regarding their choices in nursing facilities. When we shared these findings with Public Health, it acknowledged that Cal Health Find has system errors that it still needs to address and stated that HFCIS will continue to be a public resource until these issues are resolved.

#### Recommendations

#### Legislature

To improve coordination and efficiency among the state agencies that oversee nursing facilities, the Legislature should require that Health Planning, Public Health, and Health Care Services collaborate to assess the information that each collects from nursing facilities and to develop a proposal by May 2019 for any legislative changes that would be necessary to increase the efficiency of their collection and use of the information. The agencies' goals should include the collection of information by only one agency and the development of a method to share that information with each other. By May 2020, the three agencies should report to the Legislature on the results of implementing their proposal, such as the efficiencies gained through their increased coordination.

To more effectively communicate with consumers about nursing facilities' financial conditions and quality of care, the Legislature should require a state entity—such as Health Planning, Public Health, or Health Care Services—to develop, implement, and maintain for consumers by May 2020 an online dashboard that includes at a minimum information about nursing facilities' net income and quality of care.

#### **Health Planning**

To ensure that it provides the public with nursing facility information that is accurate and comprehensible, Health Planning should update its regulations to do the following:

- Append additional schedules to the template for the annual cost report to enable nursing facilities to fully disclose related-party transactions.
- Provide a single location in the annual cost report template for nursing facilities to enter related-party transaction amounts next to the amounts they are claiming for Medi-Cal reimbursement.
- Create an additional schedule in the cost report template that depicts how a company is investing in quality-of-care improvements.

#### **Public Health**

To improve the availability and transparency of information, Public Health should upload all inspection findings to Cal Health Find and review ownership data by May 2019.

#### OTHER AREAS WE REVIEWED

To further address the audit objectives included in Table 13 on page 57, we examined the subject areas discussed below. We present here the results of our review as well as any associated recommendations that we have not previously discussed.

## Peer Groups That Health Care Services Uses to Cap Certain Medi-Cal Rates

Health Care Services continues to use peer groups, which were established more than a decade ago using limited data, to cap certain Medi-Cal rates paid to nursing facilities. However, we found that the rate caps can be increased by companies that have both higher costs and a large market share of the nursing facilities in particular peer groups, and these increases can affect payments for all nursing facilities in that peer group. State law requires that Health Care Services calculate the portions of the Medi-Cal rates for nursing facilities related to five of the seven cost categories by grouping the facilities into county-specific peer groups, as we describe in Table 1 in the Introduction. To meet this requirement, Health Care Services created seven peer groups in 2005 based on a consultant's report that used limited cost data from 2003 for nursing facilities. Specifically, the consultant's report looked only at direct care costs, and it did not look at other costs, such as administrative and indirect care costs. Currently, the peer groups range in size from fewer than 20 to more than 300 nursing facilities. These peer groups are used to implement cost controls that we refer to as rate caps. The actual amounts of the rate caps depend on the costs of the facilities within each peer group. Higher rate caps in a peer group can lead to increased Medi-Cal payments for high-cost facilities. However, low-cost facilities will continue to receive rates based on their actual costs because those costs will fall below the rate cap.

In reviewing these peer groups, we observed that a large company with significant market share could affect Medi-Cal rates for multiple peer groups. For example, we observed that because Plum purchased 28 nursing facilities in 2011, all of its facilities had above-average administrative costs in the years that followed. Because Plum had a significant market share in four peer groups, its higher administrative costs increased the Medi-Cal rate caps for those four peer groups, and as a result Plum received higher Medi-Cal payments. For example, in one peer group, Plum received in excess of \$10 million in additional Medi-Cal payments over a four-year period as a result of its higher administrative costs increasing the rate cap for that peer group. However, other companies that do not have large market shares within their peer

groups are not paid for similar increases in their administrative costs because their costs do not influence the caps to the same degree. To address this inequity, Health Care Services should update its peer groups with more recent and more complete information, and it should revise its peer group methodology to consider the potential impact of industry consolidation—which is occurring for the three companies we reviewed. Health Care Services agreed that it should update its peer groups.

#### Recommendation

Health Care Services should use current data to revise and update the peer groups it uses to set Medi-Cal rates. In doing so, it should take into consideration the consolidation of the nursing facility industry.

#### **Additional Data Requested by the Audit Objectives**

The nursing facilities owned by the three companies we selected—Brius, Plum, and Longwood—all used related-party financial or administrative services in facility fiscal years 2014 through 2016, as Table 10 shows.

**Table 10**Nursing Facilities Owned by Brius, Plum, and Longwood Used Related Parties for Administrative and Financial Services

COMPANY	RELATED PARTY FOR ADMINISTRATIVE AND FINANCIAL SERVICES	NUMBER OF EMPLOYEES*	2014	2015	2016
Brius†	Boardwalk	4	•	•	•
	SR Capital	0‡	•	•	•
	YTR Capital	0‡		•	•
Plum	Plum Healthcare Group	187	•	•	•
Longwood	Longwood Management Corporation	133	•	•	•

Source: California State Auditor's analysis of annual cost reports and company employee records for facility fiscal years 2014 through 2016.

- \* Numbers represent company employee counts as of facility fiscal year 2016.
- † Many Brius facilities use a large administrative services company that is comparable to Plum Healthcare Group and Longwood Management Corporation. Health Care Services and Brius are currently in litigation regarding whether this administrative services company is a related party.
- <sup>‡</sup> SR Capital and YTR Capital are owner-managed companies that use contract employees.

Table 11 compares the leases for Brius's, Plum's, and Longwood's facilities to the leases for facilities owned by other companies in the same counties in facility fiscal year 2015. According to the chief financial officer of Rockport Healthcare Services (Rockport), a limited liability company that provides administrative services to the Point Loma nursing facility, Point Loma's annual lease per patient bed is more expensive than are other facilities' leases in the same county because of Point Loma's location and recent facility renovations. Additionally, Brius owned and operated all of the nursing facilities in Humboldt County in facility fiscal year 2015. However, as discussed earlier, Medi-Cal does not reimburse the cost of a nursing facility lease based on the amount specified on the lease; instead, Medi-Cal uses a formula that takes into account the age of the facility, its geographical location, and its number of patient beds.

**Table 11**Comparison of Brius, Plum, and Longwood Nursing Facility Leases to Other Nursing Facilities' Leases Within the Same Counties
Facility Fiscal Year 2015

COMPANY	FACILITY	COUNTY	ANNUAL LEASE AMOUNT PER BED FOR THE IDENTIFIED FACILITY	COMPANY'S ANNUAL LEASE AMOUNT PER BED IN THIS COUNTY FOR ALL OF ITS FACILITIES	ANNUAL LEASE AMOUNT PER BED FOR OTHER FACILITIES IN THE COUNTY
Brius	Point Loma*	San Diego	\$10,800	\$8,900	\$6,800
	Seaview*	Humboldt	8,700	8,700	8,700 <sup>†</sup>
Plum	Redwood Cove*	Mendocino	3,900	3,900	3,800
	Villa Las Palmas	San Diego	4,000	4,900	6,800
Longwood	Burbank Healthcare*	Los Angeles	6,000	5,600	5,600
-	Magnolia*	Los Angeles	5,400	5,600	5,600

Source: California State Auditor's analysis of nursing facilities' audited annual cost reports for facility fiscal year 2015.

Finally, from facility fiscal years 2014 through 2016, selected nursing facilities owned by Brius, Plum, and Longwood engaged in related-party transactions that represented 14 percent to 25 percent of their nonpayroll expenses, as Table 12 on the following page shows.

<sup>\*</sup> The facility leased property from a related party.

<sup>&</sup>lt;sup>†</sup> All other facilities in the county are Brius-owned facilities.

**Table 12**Related-Party Transactions as Percentages of Nonpayroll Expenses for the Brius, Plum, and Longwood Nursing Facilities We Reviewed

	BRIUS		PLU	JM	LONGWOOD	
FACILITY FISCAL YEAR	POINT LOMA	SEAVIEW	REDWOOD COVE	VILLA LAS PALMAS	BURBANK HEALTHCARE	MAGNOLIA
2014	20%	25%	23%	15%	21%	23%
2015	21	24	21	14	17	22

Source: California State Auditor's analysis of nursing facilities' fiscal years 2014 and 2015 audited annual cost reports.

#### **SCOPE AND METHODOLOGY**

The Joint Legislative Audit Committee (Audit Committee) directed the California State Auditor to conduct an audit of California's oversight of nursing facilities. During this audit, we were to examine the method by which the State sets Medi-Cal rates for nursing facilities and the degree to which the facilities' quality of care affects Medi-Cal payments. The Audit Committee also asked us to evaluate the use of related-party entities and transactions by nursing facilities, including those facilities owned by or related to Brius. The analysis that the Audit Committee approved contains 10 objectives. We list these objectives and the methods we used to address them in Table 13.

**Table 13**Audit Objectives and the Methods Used to Address Them

	AUDIT OBJECTIVE	METHOD
1	Review and evaluate the laws, rules, and regulations significant to the audit objectives.	Reviewed relevant laws, regulations, and other significant background materials applicable to state and federal oversight of skilled nursing facilities* and to related-party business transactions.
2	Assess the roles and responsibilities of relevant state agencies—including Health Planning, Health Care Services, and Public Health—that oversee nursing facility financial reporting, collect a variety of health facility data, set Medi-Cal rates and reimbursements, audit compliance with reporting requirements, and ensure and enforce quality of care. Determine whether there is effective coordination among these entities.	<ul> <li>Documented and assessed the roles and responsibilities of Public Health, Health Planning, and Health Care Services by evaluating their oversight and enforcement responsibilities and relevant data.</li> <li>Evaluated how Public Health ensured quality of care by analyzing key oversight activities such as its application reviews, timeliness of inspections, and enforcement through issuing deficiencies, citations, and penalties.</li> <li>Interviewed agency staff about their roles, responsibilities, and interagency coordination.</li> <li>Assessed the information each agency collected from nursing facilities and the tasks they performed to identify redundancies and opportunities for improved coordination.</li> </ul>
3	Evaluate whether the policies, processes, and practices for establishing rates and/ or reimbursements for nursing facilities are reasonable and appropriate. Specifically, for the most recent three years, to the extent possible, assess whether related-party transactions affect Medi-Cal rate and reimbursement policies, practices, and processes.	<ul> <li>Evaluated the Medi-Cal rate-setting process for nursing facilities to determine whether the process complies with state and federal laws and requirements and whether it is reasonable. We determined that the rate-setting process is in compliance and that California's process includes many similarities to those of other states, making it reasonable.</li> <li>Evaluated the impact of related-party transactions and company market share on Medi-Cal rates and reimbursements for rate years 2013–14 through 2016–17.</li> </ul>

#### **AUDIT OBJECTIVE**

- For a selection of the related-party transactions covering the past three years for both Brius's nursing facilities and for a comparable company's nursing facilities, do the following to the extent possible:
  - Assess the total dollar amount of related-party transactions, the amount of related-party transactions reimbursed by Medi-Cal, and the percentage of nonpayroll expenses these transactions represent.
  - b. Determine the number of related-party businesses that performed any sort of financial transactions with the nursing facilities and what services, goods, or supplies these related parties provided. Determine which related parties had the most transactions in terms of dollar value.
  - c. Evaluate the number of nursing facilities engaged in related-party transactions for the purpose of leasing buildings, property, and/ or equipment. Determine the dollar amount for these transactions and compare those amounts to the amounts paid in transactions with unrelated parties and to market rates for similar purposes.
  - d. On a county-by-county basis, determine the difference in the annual lease per nursing home bed paid by selected facilities versus unselected nursing facilities.

#### METHOD

- Selected two companies comparable to Brius based on their number of nursing facilities, Medi-Cal revenue, and geographic location.
- For each company, selected two nursing facilities, taking into account geographic regions, Medi-Cal peer groups, total dollar amounts of related-party transactions, histories of complaints, and audit histories.
- Obtained Health Planning's cost reports and nursing facility general ledgers for each selected nursing facility for facility fiscal years 2014 through 2016.
- Used the Secretary of State Office's business filings database to generate a list of each
  of the three selected company's potential related parties by correlating businesses'
  common addresses and names of their officers. We then compared this list to each of
  the six selected nursing facilities' general ledgers for facility fiscal years 2014 through
  2016 to assess whether the nursing facilities disclosed all potential related-party
  transactions in the cost reports.
- Extracted the total dollar amount selected nursing facilities paid to verified related parties from each selected nursing facility's general ledger.
- Used the cost reports to perform the following procedures for the selected nursing facilities:
  - Determined whether related parties impacted the Medi-Cal rates at each selected nursing facility by assessing cost reports and Health Care Services' audits to the extent that they were completed. We present information for 2014 in Table 8 on page 42 because at the time of our analysis this was the only year that Health Care Services had completed all of the audits for the nursing facilities we selected.
  - Compared total nonpayroll expenses to related-party expenses and determined the percentages of nonpayroll expenses that related-party transactions represent.
  - Determined the number of related-party business that transacted with the selected nursing facilities for the three facility fiscal years we reviewed.
  - Compared related-party lease rates for selected nursing facilities against lease rates of unselected facilities by county. We considered lease market rates to be the rates of unselected facilities in the same county as selected companies' facilities.
- Used cost reports to perform the following procedures for all of the nursing facilities associated with the three selected companies:
  - Determined what goods and services related parties provided to each company's nursing facilities and the total dollar amount associated with types of related parties.
  - Determined the number of facilities that reported related-party transactions related to leasing buildings, property, and/or equipment, and the dollar amounts of these transactions.
- Performed limited related party disclosure testing on an additional eight Brius nursing
  facilities to gain assurance regarding the company's related-party disclosure. We
  compared the list of potential related parties developed from the Secretary of State
  Office's database from to the general ledgers for facility fiscal years 2014 through 2016
  and the cost reports for the eight selected nursing facilities to identify any undisclosed
  related parties. We identified two instances in which the company that prepares the
  cost reports for Brius did not disclose the related-party transactions in the cost report;
  however, it disclosed this related-party business in other cost reports we reviewed.
   We performed additional procedures on these two transactions and found that the
  transactions were in cost categories that did not affect the facility's Medi-Cal rate and
  we confirmed this with Health Care Services.

#### **AUDIT OBJECTIVE**

- 5 To the extent possible, for the most recent three years using the selection identified in Objective 4, do the following:
  - a. Determine whether related-party transactions comply with relevant laws and regulations in addition to being reasonable.
     Assess whether related-party transactions were properly reported and whether available records indicate the ownership of related parties.
  - Assess whether the terms and conditions of related-party transactions are memorialized in written contracts.
  - Determine how many nursing facility owners engaged in related-party transactions to lease buildings.
  - d. Identify and assess the financial services that related parties provide to the nursing facilities and the number of employees these related parties employ. Assess how common it is for nursing facilities and other related businesses to purchase financial services from related parties.
  - e. With respect to related parties that have extended loans and credit to the selected nursing facilities, evaluate whether the interest rates charged by the related parties are fair and reasonable and comply with relevant laws, regulations, and contract provisions.

#### METHOD

- For a total of 80 general ledger transactions from the six selected nursing facilities, we
  judgmentally selected a sample of potential related-party transactions for facility fiscal
  years 2014 through 2016. Our selection included potential related-party transactions
  we identified from the Secretary of State Office's database and we also ensured our
  selection included building leases and financial services. We selected 30 transactions
  for the two selected Brius facilities, 30 transactions for the two selected Plum facilities,
  and 20 transactions for the two Longwood facilities. We then confirmed whether these
  transactions were related-party transactions. For verified related-party transactions, we
  performed the following procedures:
  - Determined whether related-party transactions complied with relevant laws and regulations, were reasonable, and were properly reported.
  - Determined whether the terms and conditions of related-party transactions were memorialized in written contracts. We identified two Brius-related parties with transactions that were not memorialized in contracts but also determined that there is no requirement for related-party transactions to be memorialized in contracts.
  - Identified the number of employees employed by the related parties that provided financial services to the six selected nursing facilities.
  - Compared interest rates on loans to related parties to interest rates for loans advertised in the open market.
  - Determined whether interest rates charged by related parties at the selected nursing facilities complied with relevant laws, regulations, and contract provisions.
- To the extent possible, determined the number of nursing facilities that may engage
  in related-party transactions related to leasing buildings for the three companies.
  However, these leases may also include costs for property and/or equipment.
  Additionally Health Planning's costs reports do not separate these related-party costs
  into distinct categories.
- 6 Determine how quality of care can impact Medi-Cal payments to nursing facilities. For the selection of nursing facilities identified in Objective 4, assess the effectiveness of state agency oversight and monitoring of these facilities.
- Evaluated Public Health's oversight process and data from the Public Health Electronic Licensing Management System (ELMS) and the Automated Survey Processing Environment (ASPEN) to ensure that Public Health performed its oversight duties related to approving licenses, performing inspections, and issuing citations. When calculating citations, we excluded citations that were withdrawn or dismissed except in Figure 7 on page 23 and we did not include G deficiencies in our count of F-L deficiencies in accordance with guidance from CMS. Finally, skilled nursing facility data may include facilities that provide subacute care.
- Reviewed Public Health's oversight actions in-depth for the six facilities selected in Objective 4.
- Analyzed the effectiveness of the quality program and the total amount Health Care Services pays related to the quality program as compared to the total Medi-Cal payments.
- Assessed Health Care Services' processes related to the quality assurance fee.
- Reviewed deficiency, citation, and publicly available CMS data to assess the quality of care provided by the companies we selected and industrywide.
- Assessed the level of transparency and accuracy of publicly available ownership data.

#### **AUDIT OBJECTIVE**

- Evaluate the effectiveness and comprehensiveness of Health Planning's annual reporting form and the department's associated policies and protocols to determine whether these disclosure tools are adequate for monitoring nursing facility related-party transactions and for safeguarding taxpayers from abuse and fraud. To the extent possible, do the following:
  - Assess whether the financial reporting requirements allow for collection of adequate information on related-party transactions.
  - Determine whether the form provides sufficient information regarding whether related-party transactions create a conflict of interest or exceed area market prices.
  - Evaluate whether sufficient transparency and accountability safeguards exist to identify and prevent conflicts of interest, fraud, and abuse.

#### METHOD

- Obtained and reviewed Health Planning's annual cost report form and associated policies and procedures. We also documented its desk audit process.
- Assessed and documented the limitations of Health Planning's cost report format for allowing nursing facilities to disclose ownership information and related-party transactions.
- Reviewed the number of times that nursing facilities reached the limit on the form's fields for reporting related-party transactions because of insufficient lines.
- Compared the related-party transactions we identified to the self-reported amounts in nursing facilities' annual cost reports to determine the reports' accuracy and completeness.
- Although information related to conflicts of interest and area market prices are not on the cost reports, we determined that Health Care Services' audits are extensive enough to identify conflicts of interest and adjust inflated costs. Therefore, the current process is appropriate.
- Determined that Health Care Services' audits are extensive enough to identify and prevent fraud, and abuse.
- 8 Assess what audits and investigations state agencies perform related to nursing facility related-party transactions. Ensure audits and investigations are being performed as required and are adequate for their purposes.
- Evaluated the process for all nursing facility audits and investigations that assess related parties.
- Assessed whether sufficient transparency and accountability safeguards exist for related-party transactions.
- Evaluated Health Care Services' financial audits over a three-year period to determine
  whether audits are occurring as required by law and include all necessary work
  concerning related-party transactions.
- Interviewed Health Care Services' investigations staff to determine how it processes complaints and investigations and when it refers them to other agencies.
- Reviewed Health Care Services' electronic complaints and investigations tracking system and determined that Health Care Services does not have any current investigations related to related-party transactions or to our other audit objectives for the nursing facilities and companies we selected.
- 9 Identify any best practices from other states regarding approaches to enhancing the transparency of nursing facility related-party transactions including an assessment of related-party transaction legislation passed in 2013 in Connecticut.

Researched other states, such as Connecticut and Illinois, to determine best practices in establishing nursing facility transparency.

10 Review and assess any other issues that are significant to the audit.

Obtained and analyzed financial data from Health Planning's nursing facility annual cost reports for facility fiscal years 2006 through 2015 to determine nursing facility revenues, expenses, net income, retained earnings, and distributions. In some cases, we presented financial information in the report beginning in facility fiscal year 2007 because that was the first full year that Brius operated nursing facilities in California.

Source: California State Auditor's analysis of the Audit Committee's audit request number 2017-109 and information and documentation identified in the table column titled *Method*.

\* We have limited our review to free-standing nursing facilities that are not part of a hospital.

#### **Assessment of Data Reliability**

In performing this audit, we obtained electronic data files extracted from the information systems listed in Table 14. The U.S. Government Accountability Office, whose standards we are statutorily required to follow, requires us to assess the sufficiency and appropriateness of computer-processed information that we use to support findings, conclusions, or recommendations. Table 14 describes the analyses we conducted using data from these information systems, our methods for testing, and the results of our assessments. Although these determinations may affect the precision of the numbers we present, there is sufficient evidence in total to support our audit findings, conclusions, and recommendations.

**Table 14**Methods Used to Assess Data Reliability

DATA SOURCE	PURPOSE	METHOD AND RESULT	CONCLUSION
Health Care Services  Medi-Cal rate schedules	To document Medi-Cal rates, audited costs, and market share for selected companies and facilities for four rate years.	We performed completeness and accuracy testing. We compared the number of nursing facilities to the number of nursing facility-specific rates and verified the rate calculations for each year we reviewed and did not identify any issues.	Sufficiently reliable for the purposes of this audit.
Health Care Services Financial Audits Tracking System	To document the audits that Health Care Services performed on nursing facilities for three years.	We performed completeness and accuracy testing. We compared the number of nursing facility audits that Health Care Services should have performed against what it documented it performed and did not identify any significant issues. We also performed accuracy testing for 15 audits related to the three companies we reviewed and did not identify any significant issues. Through our review we discussed the minor issues that we identified with Health Care Services and determined there was no impact on our audit conclusions.	Sufficiently reliable for the purposes of this audit.
Health Planning  Cost report data for the period  December 31, 2005, through  December 30, 2016	To evaluate various financial and staffing measures for nursing facilities and analyze related-party transactions.	We performed data-set verification procedures and electronic testing of key data elements and did not identify any issues.  We did not perform accuracy and completeness testing on these data because the information is self-reported and source documents are stored at various locations throughout the State, making such testing cost-prohibitive.	Although we did not perform a full data reliability assessment, there is sufficient evidence in total to support our findings, conclusions, and recommendations.
Longwood  Longwood Management Corporation's general ledgers for facility fiscal years 2014 through 2016	To perform related-party transaction testing for selected transactions from Longwood facilities.	We performed completeness and accuracy testing. We compared the general ledgers to the income statements for selected nursing facilities and did not identify any material discrepancies. We also obtained supporting documentation for the related-party transactions we reviewed and did not identify any material differences between the supporting documentation and the general ledger entries.	Sufficiently reliable for the purposes of this audit.
Plum  Plum's general ledgers for facility fiscal years 2014 through 2016	To perform related-party transaction testing for selected transactions for Plum nursing facilities.	We performed completeness and accuracy testing. We compared the general ledgers to the income statements and balance sheets for selected facilities and did not identify any material discrepancies. We also obtained supporting documentation for the related-party transactions we reviewed and did not identify any material differences between the supporting documentation and the general ledger entries.	Sufficiently reliable for the purposes of this audit.

DATA SOURCE	PURPOSE	METHOD AND RESULT	CONCLUSION
Public Health  ASPEN data from January 1, 2006, through December 31, 2016	To identify nursing facility federal deficiencies and state relicensing inspections.	We performed data-set verification procedures and electronic testing of key data elements and did not identify any issues.  We performed accuracy testing. Specifically, we reviewed key data elements for 30 inspections that we selected based on the type of the inspection and inspection dates. For those inspections we verified certain dates, the scope and severity of selected deficiencies, and the regulatory violations associated with those deficiencies to ensure the data matched inspection documents. We did not identify any significant issues. We did not perform completeness testing because source documents are stored at various locations throughout the state, making such testing cost-prohibitive.	Although we did not perform a full data reliability assessment, there is sufficient evidence in total to support our findings, conclusions, and recommendations.
Public Health  Quality and Accountability Supplemental Payment program reports from fiscal years 2012–13 through 2015–16.	To evaluate various quality-of-care measures for facilities for fiscal years 2012–13 through 2015–16.	We performed data-set verification procedures and electronic testing of key data elements and did not identify any issues.  We did not perform accuracy and completeness testing on these data because source documents are stored at various locations throughout the State, making such testing cost-prohibitive.	Although we did not perform a full data reliability assessment, there is sufficient evidence in total to support our findings, conclusions, and recommendations.
Public Health  ELMS data from January 1, 2006, through December 31, 2015	To identify nursing facility citations from 2006 through 2015.	We performed data-set verification procedures and electronic testing of key data elements and did not identify any issues.  We did not perform accuracy and completeness testing on these data because source documents are stored at various locations throughout the State, making such testing cost-prohibitive.	Although we did not perform a full data reliability assessment, there is sufficient evidence in total to support our findings, conclusions, and recommendations.
Rockport's general ledgers for facility fiscal years 2014 through 2016	To perform related-party transaction testing for selected transactions for Brius facilities.	We performed data-set verification and electronic testing of key data elements and did not identify any issues. We also performed completeness and accuracy testing. We compared the general ledgers to the income statements and balance sheets for selected facilities and we did not identify any material discrepancies. We also obtained supporting documentation for the related-party transactions we reviewed and did not identify any material differences between the supporting documentation and the general ledger entries.	Sufficiently reliable for the purposes of this audit.
Secretary of State's Office Automated Corporation System and Limited Partnership/ Limited Liability Company System	To identify people and addresses associated with businesses	We performed data-set verification procedures and electronic testing of key data elements and we did not identify any issues. To test the accuracy of the data, we traced key data elements for a selection of companies to supporting documentation and found the data to be accurate.  To test the completeness of the data, we traced a haphazard selection of companies from the website of the Secretary of State's Office to the data and found the data to be complete.	Sufficiently reliable for the purposes of this audit.

Source: California State Auditor's analysis of various documents, interviews, and data from the entities listed in the table.

We conducted this audit under the authority vested in the California State Auditor by Section 8543 et seq. of the California Government Code and according to generally accepted government auditing standards. Those standards require that we plan and perform the audit to obtain sufficient, appropriate evidence to provide a reasonable basis for our findings and conclusions based on our audit objectives specified in the Scope and Methodology section of the report. We believe that the evidence obtained provides a reasonable basis for our findings and conclusions based on our audit objectives.

Respectfully submitted,

ELAINE M. HOWLE, CPA

Elaine M. Howle

State Auditor

Date: May 1, 2018

Staff: Kathleen Klein Fullerton, MPA, Audit Principal

Kathryn Cardenas, MPPA Inna A. Prigodin, CFE David F. DeNuzzo, MBA Jamie A. Pritchard, MIA

Matt Gannon Michael Tejada

IT Audits: Kim L. Buchanan, MBA, CISA

Grant Volk, MA, CFE

Sarah Rachael Black, MBA, CISA


Legal Counsel: Heather Kendrick, Sr. Staff Counsel

For questions regarding the contents of this report, please contact Margarita Fernández, Chief of Public Affairs, at 916.445.0255.

Blank page inserted for reproduction purposes only.



## State of California—Health and Human Services Agency Department of Health Care Services



Ms. Elaine M. Howle California State Auditor 621 Capitol Mall, Suite 1200 Sacramento, CA 95814

Dear Ms. Howle:

The California Department of Health Care Services (DHCS) hereby provides response to the draft findings of the California State Auditor's (CSA) report entitled, *Skilled Nursing Facilities: Absent Effective State Oversight, Substandard Quality of Care Has Continued.* The CSA conducted this audit and issued one finding and one recommendation.

DHCS agrees with the finding and the recommendation and has prepared corrective action plans to implement them. DHCS also agrees that it should continue to work with the Office of Statewide Health Planning and Development and the Department of Public Health to identify ways to improve coordination and data sharing among the Departments in an effort to increase efficiencies and enhance data accuracy. DHCS appreciates the work performed by CSA and the opportunity to respond to the findings. If you have any questions, please contact Ms. Sarah Hollister, External Audit Manager, at (916) 650-0272.

Sincerely.

Jennifer Kent Director Ms. Elaine M. Howle Page 2

cc: Ms. Mari Cantwell
Chief Deputy Director
Health Care Programs
State Medicaid Director
1501 Capitol Avenue, MS 0000
P.O. Box 997413
Sacramento, CA 95899-7413

Ms. Erika Sperbeck Chief Deputy Director Policy and Program Support 1501 Capitol Avenue, MS 0000 P.O. Box 997413 Sacramento, CA 95899-7413

Ms. Lindy Harrington Deputy Director Health Care Financing 1501 Capitol Avenue, MS 4050 P.O. Box 997413 Sacramento, CA 95899-7413

Ms. Connie Florez Chief, Fee-For-Service Rates Development 1501 Capitol Avenue, MS 4600 P.O. Box 997413 Sacramento, CA 95899-7413

Ms. Sarah Hollister External Audit Manager Audits & Investigations – Internal Audits 1500 Capitol Avenue, MS 2000 P.O. Box 997413 Sacramento, CA 95899-7413

# Department of Health Care Services Response to the California State Auditors Report entitled: Skilled Nursing Facilities: Absent Effective State Oversight, Substandard Quality of Care Has Continued Audit Number 2017-109 (17-19)

#### Finding #1:

The Department of Health Care Services (DHCS) uses peer groups, which were established over a decade ago using limited data, to cap certain Medi-Cal rates paid to nursing facilities. In reviewing these peer groups, the California State Auditor (CSA) observed that a large company with significant market share could affect Medi-Cal rates for multiple peer groups. However, other companies who do not have large market shares within their peer groups would not be paid for similar increases in their administrative costs because their costs would not influence the caps to the same degree.

#### **Recommendation 1:**

CSA recommends DHCS use current data to revise and update the peer groups it uses to set Medi-Cal rates. In doing so, it should take into consideration the consolidation of the nursing facility industry.

#### Response:

#### DHCS agrees with the recommendation.


DHCS agrees with the recommendation regarding utilizing more current data to update and revise the outdated peer group designation. However, DHCS also acknowledges that other methods of revising the peer grouping methodology should be considered.

DHCS will explore alternate methods to revise and update the current peer group designation utilized for the Freestanding Nursing Facility Level-B and Freestanding Subacute Nursing Facility Level-B facility types. DHCS will comply with the stakeholder engagement requirement for consideration of any revisions to the peer group designations. DHCS will also determine which of the state authorities relevant to the rate setting methodologies for these facility types, such as the California State Plan, Welfare and Institutions Code, Health and Safety Code, and California Code of Regulations, may require an amendment if revision to the current peer group designation is the most appropriate action. DHCS estimates that a revision or an update to the peer group designation utilizing more current data can be included at the earliest in the rate setting process for the 2019-20 Rate Year beginning August 1, 2019.

Blank page inserted for reproduction purposes only.



### State of California—Health and Human Services Agency California Department of Public Health



April 11, 2018

Ms. Elaine M. Howle\* State Auditor 1621 Capitol Mall, Suite 1200 Sacramento, CA 95814

Dear Ms. Howle,

The California Department of Public Health (CDPH) has reviewed the California State Auditor's draft report titled Skilled Nursing Facilities: "Absent Effective State Oversight, Substandard Quality of Care Has Continued." CDPH appreciates the opportunity to respond to the report.

The report concludes that the increase in federal deficiencies CDPH cited in long-term care facilities from 2006-2015 suggests that the State's oversight efforts to date have been ineffective. CDPH disagrees with this conclusion and does not believe that the audit report develops evidence to support this conclusion. In fact, CDPH believes that the increased number of federal deficiencies cited demonstrates that CDPH has increased its enforcement activities. Furthermore, the report concludes that CDPH's licensing decisions appear inconsistent because of a weak review process. CDPH disagrees that our review process is weak and that our decisions are inconsistent. While we appreciate the many opportunities the auditor afforded us to discuss this issue, CDPH believes the auditor ultimately did not fully understand the statutory standard on which we rely when making licensing decisions, nor the fact that each licensing decision depends on the totality of factors CDPH considers in evaluating each individual application. However, we agree that we have not always adequately documented all of the factors we consider for each decision.

Below we address several report findings in more detail, followed by our response to the auditor's specific recommendations.

PHAB PHAB

1

(2)

(3)

(4)

CDPH Director's Office, MS 0500 • P.O. Box 997377 • Sacramento, CA 95899-7377 (916) 558-1700 • (916) 558-1762 FAX Internet Address: <a href="www.cdph.ca.gov">www.cdph.ca.gov</a>

<sup>\*</sup> California State Auditor's comments begin on page 77.

(5)

(6)

(7)

8

(7)(9)

Elaine M. Howle April 11, 2018 Page 2

Finding: The State Has Not Adequately Addressed Ongoing Deficiencies Related to the Quality of Care that Nursing Facilities Provide

As noted above, the report concludes that the increase in federal deficiencies CDPH cited in long-term care facilities from 2006-2015 suggests that the State's oversight efforts to date have been ineffective.

CDPH disagrees with this conclusion and believes that the increased number of federal deficiencies cited demonstrates that CDPH has increased its enforcement activities.

Further, the report expresses concern that while the number of federal deficiencies CDPH has cited increased, the number of state citations CDPH has issued decreased. The report dismisses CDPH's response that the burden of proof for issuing a state citation that is likely to be upheld in court is much higher than the threshold for issuing a federal deficiency. The report also discounts the number of state citations CDPH issued that were dismissed or withdrawn. Citation dismissal or withdrawal illustrates the higher burden of proof for a state citation, as the dismissals or withdrawals are usually a result of court challenges.

Further, the report notes that the number of federal deficiencies CDPH issues plays a role in 22 percent of California skilled nursing facilities receiving CMS quality-of-care ratings of one or two stars. The increase in federal deficiencies issued by CDPH reflects the quality of care in those facilities cited and is appropriately factored into a facility's five-star rating, helping consumers to make informed choices. The report does not acknowledge that the facilities are responsible for the quality of care they provide. Table 3 compares deficiencies on a per bed basis for three skilled nursing home companies, including a comparison to all facilities in the industry. When CDPH reviews a licensing application, we assess the ability of each prospective licensee to comply with all statutory and regulatory requirements. Because we individually assess each facility's ability to comply with all applicable statutes and regulations based on the totality of the facility's circumstances, CDPH does not believe that comparisons to national or state average deficiencies per bed or a defined per-bed deficiency threshold is an appropriate metric for assessing a prospective licensee's ability to comply.

The report states the CDPH has not clarified the factors it uses to determine a facility's ability to comply with state and federal requirements. As demonstrated by Table 4, CDPH shared with the auditor many of the factors it uses, noting that it is critical that CDPH retain discretion to assess the totality of each prospective licensee's circumstances. CDPH is developing regulations to clarify the change of ownership (CHOW) process that will specify the types of factors that CDPH considers. However,

Elaine M. Howle April 11, 2018 Page 3

because CDPH reviews each CHOW based on its specific facts, the proposed regulations do not, and cannot, encompass all possible factors nor the weight of any factor.

10(11)

#### Recommendations to Public Health

As the Legislature considers changes to state law, Public Health should take the steps necessary to ensure its oversight results in nursing facilities improving their quality of care by doing the following:

• Improve its application licensing reviews by developing a defined process that specifies how an analyst will determine whether an applicant has demonstrated its ability to comply with state and federal requirements. This process also needs to ensure that analysts conduct complete and standardized reviews of each nursing facility application within each class of facility. Specifically, these processes should clearly outline what factors analysts will consider when determining whether an application is in compliance, how analysts will weigh those factors for each class of facility, as well as objective thresholds for when analysts must elevate applications for review and approval by higher-level management. Additionally, Public Health should document the additional factors higher-level management will consider if applications are elevated for their review to ensure that it conducts standardized reviews of nursing facility applications of the same class. Finally, Public Health should develop processes that ensure it adequately documents its decisions.

#### Response: Partially Agree

CDPH agrees that it should ensure that analysts conduct complete and standardized reviews of each nursing facility application, implement objective thresholds for when analysts must elevate applications for review and approval by higher-level management, and ensure analysts adequately document reviews.

CDPH has drafted desk procedures for processing skilled nursing facility applications for licensure and/or certification. Further, CDPH has drafted desk procedures for preparing and reviewing a compliance history. CDPH anticipates finalizing both of these desk procedures by September 2018 and providing staff training on the procedures by October 2018. The final desk procedures will define how the analyst will conduct a complete and standardized review of each application, document when to alert a manager if the compliance history is questionable, and ensure that staff include all supporting documentation in the application file.

72

Elaine M. Howle April 11, 2018 Page 4

CDPH partially agrees that it should document the additional factors higher-level (10) management may consider if applications are elevated for their review. Because upper management has a broad view of the industry and applicable laws, they are best (9) positioned to identify transaction-specific issues that could pose compliance challenges.

CDPH is developing regulations to clarify the CHOW application review process and document some factors it will consider in our review. However, the regulations will not propose a definitive checklist nor eliminate CDPH's discretion to consider all available information on a case-by-case basis.

Health and Safety Code section 1265, which outlines the process for CDPH approval of a CHOW application, establishes a forward-looking, predictive standard that requires CDPH to assess the ability of the applicant to comply with the Department's rules and regulations. As such, it does not rely on any one factor (e.g., prior compliance history), but authorizes consideration of any factor that the Department may deem relevant to the licensee's future compliance with relevant laws. Thus, CDPH has considered, among other things, compliance history of facilities owned/operated/managed by the applicant (both in-state and out- of-state), including the number and type of severity of deficiencies, and the temporal pattern and trending of such deficiencies; suspension orders; initiation and/or culmination of license revocation proceedings; terminations from Medi-Cal or Medicaid; noncompliance with rules and regulations of other regulators where there is a sufficient nexus to believe that such violations may reflect on the applicant's ability to comply with our own authorities; the compliance history of the facility or facilities to be acquired; the number of facilities to be acquired in a period of transactions; evidence that the applicant is of reputable and responsible character; and any other facts that may bear on the applicant's ability to comply with our authorities.

Thus, when assessing an applicant's ability to comply, CDPH considers past data as one element to predict the future ability to comply with state laws and regulations. We are also concerned with trends that can show increased or decreased ability to comply. Because each assessment is individualized and facility-specific, it is not possible to place specific weights on the various factors that CDPH may identify and consider relevant in a particular assessment.

#### Recommendation

(11)

Ensure that it issues citations timely especially for immediate jeopardy deficiencies.

#### Response: Agree

CDPH agrees that we should issue citations timely and continues our efforts to ensure that we do so.

Elaine M. Howle April 11, 2018 Page 5

SB 75, Chapter 18, Statutes of 2015, requires CDPH to issue any citation resulting from a complaint investigation within 30 days of completion of the investigation, barring any documented extension needed to finalize the citation.

CDPH's metrics for Quarter 1 of fiscal year (FY) 2017-18 show that for Quarter 4 of 2016-17, CDPH met the statutory requirement include in SB 75 for 83% of the citations issued. See

https://www.cdph.ca.gov/Programs/CHCQ/LCP/Pages/FieldOperationsComplaints ERI s.aspx, click on the "Statewide Metrics" tab, then "Disposition of Cases" tab.

To assist in issuing citations more timely, CDPH has begun training survey staff on writing complete, defensible citations. In addition, CDPH is developing a model template for citations. This template will improve the quality and defensibility of citations. CDPH anticipates completing the template September 30, 2018 and completing training of survey staff on using the template October 31, 2018.

CDPH is also revising its internal policy and procedure on citation development. We anticipate issuing the revised policy and procedure September 30, 2018.

#### Recommendation:

 To improve the availability and transparency of information, Public Health should upload all inspection findings to Cal Health Find and complete its review of ownership data by May 2019.

#### Response: Partially Agree

CDPH will upload inspection findings for all skilled nursing facilities dating back to 2011 (in accordance with Affordable Care Act requirements) by December 31, 2018. This timeline accounts for the need to redact and manually upload each inspection report.

CDPH agrees it needs to complete its review of ownership data but does not anticipate completing this review until May 2020.

CDPH is revising its licensing renewal form to include an area for licensees to provide all current ownership information. CDPH will require licensees to complete this form when they pay their license renewal fees. CDPH will use the renewal form to update ownership information in our licensing database. CDPH anticipates implementing the renewal form by September 2018, for license renewals occurring in 2019. CDPH will upload ownership updates as we receive them. However, because facility license renewals occur all throughout the year, it will take until May 2020 to receive information

12

(13)

Elaine M. Howle April 11, 2018 Page 6

from all facilities renewing in 2019 and process any changes prior to uploading to Cal Health Find.

#### Recommendations to the Legislature

CDPH offers comments on the following recommendations to the Legislature related to Public Health.

- Require Public Health by November 2018 to develop a proposal for legislative consideration that outlines the factors it will consider when approving or denying nursing facility applications of the same class based on an applicant's ability to provide quality patient care.
  - As noted above, CDPH is developing regulations for the change of ownership review process.
- Require Public Health to conduct state and federal inspections concurrently by aligning federal and state timelines.
  - CDPH agrees that it would be helpful to align state relicensing and federal recertification survey timelines. However, even with aligned timelines, there will be situations in which it is not feasible to conduct the state and federal surveys concurrently.
- Require that Public Health increase citation penalty amounts annually by at a minimum – the cost of inflation.

Citation penalty amounts are set in statute and CDPH does not have the authority to adjust statute.

CDPH offers a comment on the following recommendation to the Legislature related to Health Planning, Public Health, and Health Care Services.

To improve coordination and efficiency among state agencies, the
Legislature should require Health Planning, Public Health, and Health Care
Services collaborate to assess the information that each collects from
nursing facilities and develop a proposal by May 2019 for any legislative
changes that would be necessary to increase the efficiency of their
collection and use of the information.

Elaine M. Howle April 11, 2018 Page 7

CDPH agrees that improved collaboration among Health Planning, Public Health, and Health Care Services would increase the efficiency of our collection and use of the information.

We appreciate the opportunity to respond to the audit. If you have any questions, please contact Monica Vazquez, Chief, Office of Compliance at (916) 440-7387.

Sincerely

Karen L. Smith, MD, MPH

Director and State Public Health Officer

Blank page inserted for reproduction purposes only.

#### **COMMENTS**

## CALIFORNIA STATE AUDITOR'S COMMENTS ON THE RESPONSE FROM THE CALIFORNIA DEPARTMENT OF PUBLIC HEALTH

To provide clarity and perspective, we are commenting on the response that Public Health provided to our audit. The numbers below correspond to the numbers we have placed in the margin of Public Health's response.

We stand by our overall conclusion that absent effective state oversight, substandard quality of care has continued in nursing facilities. This conclusion is primarily based on our findings related to Public Health not performing all required inspections as discussed on page 21, reducing the number of citations it issues as discussed on page 15, and not issuing citations in a timely manner as discussed on page 22.

We acknowledge on page 16 Public Health's perspective that quality-of-care trends may be attributable to Public Health increasing its enforcement; nonetheless, we believe the 31 percent increase of substandard quality of care deficiencies is cause for concern. Moreover, the decrease in the number of citations Public Health issued, as shown in Figure 6 on page 15, is evidence that Public Health has not increased all of its enforcement activities.

We stand by our conclusion that Public Health's licensing review process is weak and its decisions appear inconsistent as discussed on page 18. This conclusion reflects Public Health's poorly defined process for licensing nursing facilities and licensing decisions that, based on the documentation available in the file, appeared inconsistent because Public Health's data indicated similar histories of regulatory compliance for nursing facilities that it approved and denied.

We fully understand the statutory standard to which Public Health refers. The applicable state law indicates that an applicant for a license must demonstrate, among other things, its ability to comply with Public Health's rules and regulations. Since this law is vague, our expectation was that Public Health would have clarified it through regulations, policies, or procedures. However, this was not the case and, as we state in the report on page 18, Public Health's review process for license applications remains poorly defined and lacks adequate documentation of the factors it says it considers in evaluating applications.

(1)

2

(3)

**(4)** 

- We acknowledge on page 15 Public Health's perspective that the burden of proof for issuing a state citation is higher than the threshold for issuing a federal deficiency. Regardless, we are still concerned by the fact that Public Health only issued citations for 15 percent of the most severe deficiencies it identified, as discussed on page 15. Moreover, we informed Public Health that we did not include the number of citations that were dismissed or withdrawn because excluding them did not affect our conclusions. Dismissed or withdrawn citations are less than 3 percent of the total citations.
- As we state on page 13, in 2007 the Legislature declared that California's public policy is to ensure that nursing facilities provide the highest level of care possible. Moreover, as we state on page 17, the mission of Public Health's Center for Health Care Quality is to protect patient safety and ensure quality care for all patients in health facilities, including nursing facilities. Therefore, although facilities are responsible for the quality of care they provide, Public Health's oversight is key to ensuring California patients receive quality care.
- We disagree that Public Health's reviews encompass the totality of the facility's circumstances. As we discuss in Table 4 on page 19, nine of the 10 compliance histories we reviewed were incomplete. Our recommendation does not indicate the specific threshold Public Health should use to elevate applications to higher-level management for review because we believed this decision should be made by Public Health with input from its stakeholders, and codified by the Legislature. Moreover, we believe our approach of assessing quality of care indicators on a per bed basis is reasonable and appropriate because it allows for fair comparisons among large companies.
- As we state on page 19, it was difficult for us to determine the factors Public Health used to make its licensing decisions, in no small part because it has not defined or documented in policy, procedures, or regulations the additional factors its higher-level management considers.
- As we note on pages 20 and 31, we believe it is appropriate for Public Health's higher-level management to retain the discretion to apply their professional judgment when making licensing decisions within a well-defined application review process. However, management would need to ensure the justification for their decisions is adequately documented, particularly the factors considered in making the decisions.
- As we state on page 21, we believe that Public Health, through collaboration with its stakeholders, is capable of developing a complete list of factors it should consider when reviewing applications. In the future, if Public Health determined it needed to consider additional factors, it could update the list.

Our recommendation directs Public Health to consider which factors it believes are most important when reviewing applications and to develop thresholds for when applications need to be reviewed by higher-level management. We believe this will strengthen Public Health's process and ability to justify its decisions.

Public Health asserts it does not anticipate completing its review of ownership data until May 2020. A May 2019 implementation date allows Public Health one year from the report's release to implement this recommendation, which we believe is reasonable.

As we state on page 21, we believe that Public Health should work with the Legislature to codify its licensing review process because legislative action will be the most efficient and effective way for Public Health and stakeholders to agree on how it should assess companies seeking to operate additional facilities in the future. In light of the fact that Public Health has failed to develop regulations for its licensing review process for over a decade, we are concerned about how long it might take Public Health to establish its licensing review process in law through the administrative rulemaking process instead of working with the Legislature to codify the process in statute.

(11)

(12)

13)

Blank page inserted for reproduction purposes only.

#### State of California – Health and Human Services Agency

Edmund G. Brown Jr., Governor

### **OSHPD**

Office of Statewide Health Planning and Development

Office of the Director 2020 West El Camino Avenue, Suite 1200 Sacramento, CA 95833 (916) 326-3600 (916) 322-2531 Fax www.oshpd.ca.gov



April 10, 2018

Ms. Elaine M. Howle, CPA California State Auditor 621 Capitol Mall, Suite 1200 Sacramento, CA 95814

Dear Ms. Howle:

The Office of Statewide Health Planning and Development (OSHPD) hereby responds to the draft findings of the California State Auditor's (CSA) report titled, *Skilled Nursing Facilities:*Absent Effective State Oversight, Substandard Quality of Care Has Continued. CSA conducted this audit and issued three recommendations for OSHPD.

OSHPD agrees with the recommendations and our comments are enclosed. OSHPD also agrees with the recommendation that improved coordination among OSHPD and the Departments of Health Care Services and Public Health would increase the collection and sharing of information from skilled nursing facilities.

OSHPD appreciates the work performed by CSA and the opportunity to respond to the findings. If you have any questions, please contact Lilia Young, Audit Coordinator, at 916-326-3291.

Very truly yours,

ROBERT P. DAVID

Director

**Enclosure** 

#### The Office of Statewide Health Planning and Development

**Recommendation 1:** Append additional schedules to the annual cost report to enable

nursing facilities to fully disclose related-party transactions.

Response: OSHPD agrees with the recommendation.

While related-parties historically had only limited transactions with Skilled Nursing Facilities, the trend has been to provide services throughout the facility utilizing related-party vendors. The annual cost report can be amended to account for these additional transactions and provide more detail of related-party transactions with the facility. Since the cost report is incorporated by reference in regulation, any modification would require a regulatory process

change.

**Recommendation 2:** Provide a single location in the annual cost report for nursing

facilities to report related-party transaction amounts next to the

amounts they are claiming for Medi-Cal reimbursement.

Response: OSHPD agrees with the recommendation.

Historically, the OSHPD Annual Financial Disclosure Report and the DHCS Medi-Cal Cost Report were separate reports. When they were combined, the related-party reporting of each report was kept separate. Combining them would provide clarity of the related-party transactions, as well as their impact on the Medi-Cal reimbursement of the facility. Modification of the report would

require a regulatory process change.

**Recommendation 3:** Create an additional schedule on the cost report that depicts how

a company is investing in quality-of-care improvements.

Response: OSHPD agrees with the recommendation.

To the extent there are any Medi-Cal reimbursement program changes, modification of the cost report would be needed and

would require a regulatory process change.